Missouri Gaming Commission



Annual Report 2017



The Missouri Gaming Commission will regulate charitable and commercial gaming in a manner which promotes a positive impact on the State and ensures the integrity of the industry.

MGC Mission Statement

Visit Us At:

http://www.mgc.dps.mo.gov http://www.showmegaming.com

Table of Contents

Message from the Executive Director	5
Commissioners	6
Money to Worthy Causes	8
Report on Competitiveness	9
Economic Impact	10
Fund Balance Report	11
Charitable Gaming	12
Fantasy Sports Contests	13
Missouri State Highway Patrol	14
FY 2017 Operation Results	
Ameristar Casino Kansas City	16
Ameristar Casino St. Charles	
Argosy Riverside Casino	18
Harrah's North Kansas City	19
Hollywood Casino	20
Isle of Capri - Boonville	
Isle of Capri - Cape Girardeau	22
Isle of Capri - Kansas City	23
Lady Luck Casino Caruthersville	24
Lumière Place	25
River City Casino	26
Mark Twain Casino	27
St. Jo Frontier Casino	28
Fiscal Year 2017 Project Summary	29

Message from the Executive Director



In Fiscal Year 2017 the Missouri Gaming Commission changed its mission statement to include the regulation of fantasy sports contests. I'm pleased to report MGC has completed its first year of regulatory duties with five pending applications and the first round of operations fees collected. You can find a summary of our activity on page 13 of this report.

One of MGC's most important functions is monitoring the collection of AGR and admission taxes. In FY 2016 riverboat gambling casinos contributed nearly \$324 million to the State Proceeds for Education Fund. In FY 2017 we collected nearly \$325 million to the State Proceeds for Education Fund. You can see how home dock cities and counties benefit from riverboat casino revenue on the back pages of this report.

Ownership within Missouri's 13 riverboat casinos is ever changing. Fiscal Year 2017 was no exception to this as El Dorado Resorts Inc., based in Reno, Nevada, received final approval by the commission to purchase Isle of Capri properties. El Dorado Resorts has chosen to keep the Isle of Capri brand and the company has reported profitable operations in the first

few months of ownership. El Dorado is a reputable company and we look forward to working with them, as we do other casino companies in Missouri.

I would like to thank the five MGC commissioners for their time, talents, and dedication. Commissioners volunteer their time to attend tours and monthly meetings where the commission decides disciplinary action, licensing, relicensing, and other regulatory matters pertinent to the MGC.

Additionally, I would like to thank the employees of the MGC, and the Gaming Division of the Missouri State Highway Patrol for their commitment and hard work. These individuals continue to ensure the integrity of gaming in Missouri.

Each year I give an update on our "Jeans Days" fundraiser. Staff is proud of our efforts in raising nearly \$17,000 for the Food Bank for Central and Northeast Missouri. We donate our money specifically to the Buddy Pack program. Each week employees can pay one dollar per day to wear jeans on Thursday and Friday. This program began in January of 2013 and I would challenge other agencies to adopt this type of fundraising activity. Staff is committed to feeding children in need.

I hope you find this year's annual report to be a thorough and comprehensive guide to riverboat gambling, charitable bingo, and fantasy sports contest regulation in Missouri.

Commissioners

Herbert M. Kohn, Chairman



Herbert M. Kohn (Kansas City) is senior counsel at Bryan Cave LLP where he practices corporate, business and banking law concentrating in the areas of acquisitions, financial transaction bank and public finance. He is a former member of the firm's Executive Committee. Mr. Kohn was Chairman of Kansas City, Missouri Mayor Kay Barnes' transition team in 1999 and Chairman of the Mayor's Charter Review Commission in 2000. He also is a member of the Civic Council of Greater Kansas City, and previously served as Chairman of the Kansas City Art Institute, and Chairman of the Missouri Cancer Commission. Mr. Kohn also served as trustee of the Truman Library Institute and director of the Richard and Annette Block Cancer Foundation.

Brian Jamison, Vice Chairman



Brian Jamison (Columbia) is the manager of the Post Consumer Plastics Division of St. Joseph Plastics. Brian Jamison has served as an appointed member of the Missouri Board of Probation and Parole from 2008 to 2013. Previously, he was deputy director of the Missouri Department of Public Safety for three years, and a Missouri State Highway Patrol trooper for 14 years. Mr. Jamison is married with two children and five grandchildren. He serves on the board of The Crossing in Columbia, Missouri.

Larry D. Hale



Larry D. Hale (Glencoe) is the principal and owner of The Hale Law Firm in St. Louis. He is a graduate of Wartburg College, Waverly, Iowa and St. Louis University Law School, St. Louis, MO. Mr. Hale is a trial attorney, who practices primarily in the areas of corporate, institutional and insurance defense. He was an Assistant United States Attorney for the Eastern District of Missouri from 1979 through 1986, and served as an Assistant Special Counsel in Senator John Danforth's investigation of the government siege at Waco, Texas from 1999 to 2000. Larry Hale has received numerous professional awards and has served on several professional, educational and community boards. He is a former instructor in trial advocacy at Washington University Law School and has provided such instruction at Emory Law School in Atlanta, GA. Mr. Hale is the proud father of three children and four grandchildren.

Thomas Neer



Thomas Neer (Defiance) most recently served as the Sheriff of St. Charles County from 2005 to 2014. A native of St. Charles, he joined the sheriff's department as a deputy in 1974, working his way through the ranks as a sergeant, lieutenant and captain before being elected sheriff. Neer's experience includes professional law enforcement training on the local, state and federal level. He received the Medal of Valor, Meritorious Service Medal, and Optimist Club Officer of the Year and numerous other awards and commendations. Mr. Neer has served on many boards and task forces, and proposed the voter approved St. Charles County Police Department. Tom Neer attended William Jewell College, Southeast Missouri State University, and is a graduate of the FBI National Academy. Mr. Neer is married with one son, and one grandson.

Richard F. Lombardo



Richard F. Lombardo (Kansas City) is one of the founding partners of the Shaffer Lombardo Shurin law firm in Kansas City. Over the 34 years that he has practiced law, Mr. Lombardo has practiced in the areas of business litigation, professional liability, insurance litigation, products liability and personal injury. He began his career as an assistant prosecuting attorney in Jackson County, Missouri. Mr. Lombardo is a graduate of the University of Kansas and the University of Missouri Kansas City School of Law. In 2008, Mr. Lombardo was inducted into the American College of Trial Lawyers. Mr. Lombardo is married and has two sons.

Money to Worthy Causes









Veterans Commission Capital Improvement Trust Fund

Missouri National Guard Trust Fund MO College Guarantee/Access Missouri Financial Assistance Fund

Compulsive Gamblers Fund

\$23,965,570.07

\$4,000,000.00

\$5,000,000.00

\$100,000.00

	Missouri Gaming Commission									
		Summary of Fund	Transfers from Ga	ming Commission I	Fund					
Fiscal Year of Transfer	Veterans Commission Capital Improvement Trust Fund	Missouri National Guard Trust Fund	Mo College Guarantee / Access Missouri Financial Assistance Fund	Early Childhood Development, Education and Care Fund	Compulsive Gamblers Fund	Totals				
FY 1994/1995	\$8,408,536.13					\$8,408,536.13				
FY 1996	\$23,487,182.59					\$23,487,182.59				
FY 1997	\$30,388,830.54					\$30,388,830.54				
FY 1998	\$35,905,493.46					\$35,905,493.46				
FY 1999	\$3,000,000.00	\$3,000,000.00	\$4,500,000.00	\$30,237,763.51		\$40,737,763.51				
FY 2000	\$3,000,000.00	\$3,000,000.00	\$4,500,000.00	\$34,217,803.75		\$44,717,803.75				
FY 2001	\$3,000,000.00	\$3,000,000.00	\$4,500,000.00	\$30,691,290.20	\$46,612.00	\$41,237,902.20				
FY 2002	\$3,000,000.00	\$3,000,000.00	\$4,500,000.00	\$31,266,433.92	\$398,074.00	\$42,164,507.92				
FY 2003	\$3,000,000.00	\$3,000,000.00	\$4,500,000.00	\$33,947,613.45	\$489,850.00	\$44,937,463.45				
FY 2004	\$6,000,000.00	\$4,000,000.00	\$5,000,000.00	\$30,320,589.96	\$489,850.00	\$45,810,439.96				
FY 2005	\$6,000,000.00	\$4,000,000.00	\$5,000,000.00	\$30,969,773.54	\$489,850.00	\$46,459,623.54				
FY 2006	\$6,000,000.00	\$4,000,000.00	\$5,000,000.00	\$31,449,559.64	\$143,668.48	\$46,593,228.12				
FY 2007	\$6,000,000.00	\$4,000,000.00	\$5,000,000.00	\$27,513,142.50	\$296,081.66	\$42,809,224.16				
FY 2008	\$6,000,000.00	\$4,000,000.00	\$5,000,000.00	\$26,158,125.21	\$504,438.31	\$41,662,563.52				
FY 2009	\$6,000,000.00	\$4,000,000.00	\$5,000,000.00	\$30,146,510.30	\$522,323.49	\$45,668,833.79				
FY 2010	\$6,000,000.00	\$4,000,000.00	\$5,000,000.00	\$30,187,344.07	\$449,829.88	\$45,637,173.95				
FY 2011	\$6,600,000.00	\$4,000,000.00	\$5,000,000.00	\$30,602,202.47	\$297,683.81	\$46,499,886.28				
FY 2012	\$6,000,000.00	\$4,000,000.00	\$5,000,000.00	\$28,167,184.85	\$70,000.00	\$43,237,184.85				
FY 2013*	\$30,492,690.60	\$4,000,000.00	\$5,000,000.00		\$150,000.00	\$39,642,690.60				
FY 2014	\$26,837,608.59	\$4,000,000.00	\$5,000,000.00		\$150,000.00	\$35,987,608.59				
FY 2015	\$26,806,819.71	\$4,000,000.00	\$5,000,000.00		\$80,000.00	\$35,886,819.71				
FY 2016	\$26,302,995.44	\$4,000,000.00	\$5,000,000.00		\$150,000.00	\$35,452,995.44				
FY 2017	\$23,965,570.07	\$4,000,000.00	\$5,000,000.00		\$100,000.00	\$33,065,570.07				
Totals	\$302,195,727.13	\$71,000,000.00	\$92,500,000.00	\$425,875,337.37	\$4,828,261.63	\$896,399,326.13				

^{*} The 96th Missouri General Assembly passed House Bill 1731, which made major changes to the distribution of net proceeds (transfers) from the Gaming Fund. The bill removed the Early Childhood Development Education and Care Fund from the distribution formula, changed the order of distribution of the remaining funds in the formula and established that all remaining net proceeds be transferred to the Veterans Commission Capital Improvement Trust Fund.

Report on Competitiveness

	COMPETITIVE TAX RATES AND FACILITIES	
ILLINOIS	Commercial Gaming Graduated tax rate from 15% to 50% of gross gaming revenue, \$2 to \$3 admissions tax	10 Casinos
	Net Effective Tax Rate Consumer spending on Commercial Casino Gaming Calendar Year 2016 Video Lottery Terminal Locations	33.70% \$1.413 billion 5,726
INDIANA	Commercial Gaming Graduated tax rate from 5% to 40% of gross gaming revenue; \$3 per patron admissions tax At racinos, the graduated tax is from 25% to 35% of gross gaming revenue	13 Casinos*
	Net Effective Tax Rate Consumer Spending on Commercial Casino Gaming Calendar Year 2016 *(11 riverboat or land-based, 2 racetracks)	28.10% \$2.125 billion
IOWA	Commercial Gaming Graduated tax rate with a maximum of up to 22% on gross gaming revenue at riverboats and land- based casinos and up to 24% at racetracks with slots and table games with gaming revenue exceeding \$100 million	19 Casinos*
	Net Effective Tax Rate Consumer Spending on Commercial Casino Gaming Calendar Year 2016 Native American Gaming *(17 riverboat or land-based, 2 racetracks)	22.00% \$1.445 billion 3 Casinos
KANSAS	Commercial Gaming 22% state tax; 3% local government tax; 2% tax to fund problem gambling treatment Net Effective Tax Rate Consumer spending on Commercial Casino Gaming Calendar Year 2016 Native American Gaming	3 Casinos 26.70% \$364.33 million 5 Casinos
MISSISSIPPI	Commercial Gaming Graduated tax from 4% to 12% on gaming revenues; additional tax on gaming revenues may be imposed by local governments	28 Casinos
	Net Effective Tax Rate Consumer Spending on Commercial Casino Gaming Calendar Year 2016 Native American Gaming	12.00% \$2.120 billion 3 Casinos
OKLAHOMA	Racetrack Casinos (Graduated state tax from 10-30% on gross gaming revenue; 9% tax to state racing commission, varying payments to horsemen, breeders and purses depending on track gaming revenues)	2 Racinos
	Consumer Spending on Commercial Casino Gaming Calendar Year 2016 Native American Gaming	\$113.31 million 133 Casinos
Data compared o	n calendar year basis. Sources: Rubin Brown Gaming Stats 2017, NIGC	

MISSOURI COMPETITIVENESS

Commercial Gaming -- 13 casinos

21% tax on gross gaming revenue

(90%/10% split - State/home dock community respectively)

\$2 per patron admission fee, per excursion, split between home dock community and the state

Net Effective Tax Rate

Commercial Casinos -- 26.0%

Missouri ranked #9 in total state tax gaming revenues

(reflecting a 0.3 increase over the prior calendar year)

Missouri ranked #8 in consumer spending on commercial casino gaming

with \$1.7 billion AGR for Calendar Year 2016

(reflecting a 0.8 increase over the prior calendar year)

St. Louis, MO/IL is listed as #8 in the top U.S. Casino Markets

Calendar Year 2016, with \$1.014 billion AGR

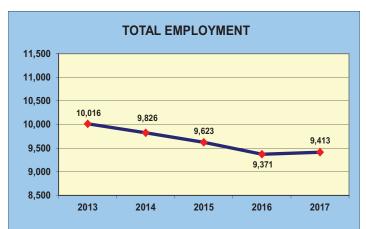
Kansas City, MO/KS is listed as #12 in the top U.S. Casino Markets

Calendar Year 2016, with \$784 million AGR

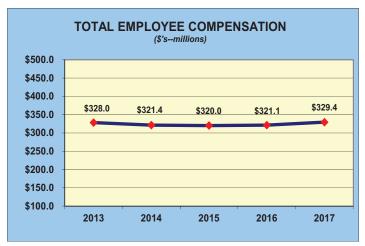
Economic Impact

In FY 2017, Missouri casinos:

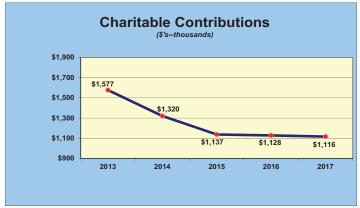
- Employed 9,413 people
- ➤ Paid Wages of \$329.4 million
- > Contributed \$361 million in direct gaming taxes to state and local home-dock governments
- Contributed \$81.8 million in total state admission fees to special state funds and home-dock governments
- > Earned \$1.719 billion in gross gaming revenue
- Paid total real estate and sales taxes of \$64.3 million, for a combined total of gaming and other taxes of \$507 million
- ➤ Invested a total of \$3.2 billion in capital investments to date

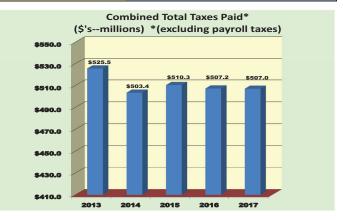


TOTAL EMPLOYMENT												
CASINO	2013	2014	2015	2016	2017							
Ameristar Kansas City	1,129	1,108	1,128	1,053	1,090							
Ameristar St. Charles	1,509	1,540	1,626	1,579	1,566							
Argosy	770	746	738	784	776							
Harrah's Maryland Heights												
Hollywood Maryland Heights	1,262	1,140	1,134	1,131	1,140							
Harrah's North Kansas City	944	985	941	953	1,015							
Isle of Capri - Boonville	493	463	471	419	457							
Isle of Capri - Cape Girardeau	506	465	451	425	424							
Isle of Capri - Kansas City	387	369	377	361	363							
Lady Luck - Caruthersville	290	249	236	228	232							
Lumière Place	1,209	1,199	1,008	936	896							
River City	1,035	1,092	1,041	1,044	1,052							
Mark Twain	228	229	232	221	200							
St. Jo Frontier	254	241	240	237	202							
TOTAL EMPLOYMENT	10,016	9,826	9,623	9,371	9,413							



TOTAL EMPLOYEE COMPENSATION												
CASINO		2013		2014		2015		2016		2017		
Ameristar Kansas City	\$	37.6	\$	36.9	\$	34.9	\$	34.9	\$	35.8		
Ameristar St. Charles	\$	48.0	\$	46.5	\$	47.4	\$	49.3	\$	54.0		
Argosy	\$	31.1	\$	28.8	\$	29.0	\$	30.8	\$	31.9		
Harrah's Maryland Heights	\$	12.7										
Hollywood Maryland Heights	\$	30.0	\$	41.1	\$	39.6	\$	39.1	\$	41.2		
Harrah's North Kansas City	\$	34.9	\$	36.2	\$	35.3	\$	34.2	\$	35.6		
Isle of Capri - Boonville	\$	14.4	\$	12.6	\$	12.9	\$	13.1	\$	12.9		
Isle of Capri - Cape Girardeau	\$	10.4	\$	12.7	\$	13.3	\$	12.8	\$	13.2		
Isle of Capri - Kansas City	\$	17.1	\$	15.4	\$	16.9	\$	16.6	\$	16.9		
Lady Luck - Caruthersville	\$	8.6	\$	8.0	\$	7.5	\$	7.5	\$	7.4		
Lumière Place	\$	39.3	\$	37.3	\$	34.2	\$	32.8	\$	30.9		
River City	\$	30.3	\$	33.0	\$	35.8	\$	36.9	\$	37.1		
Mark Twain	\$	5.6	\$	5.7	\$	5.9	\$	5.8	\$	5.6		
St. Jo Frontier	\$	8.0	\$	7.2	\$	7.3	\$	7.3	\$	6.9		
TOTAL EMPLOYEE COMPENSATION	\$	328.0	\$	321.4	\$	320.0	\$	321.1	\$	329.4		





Missouri Gaming Commission Fund Balance Report Revenue from Cash Receipts Fiscal Year 2017 as of June 30, 2017

Beginning Balance \$2,102,995.44

Revenue		Gaming Commission Expenses	
License Fees		Salaries	\$13,793,317.61
Gaming License Application Fee	\$570,000.00	Fringe Benefits	\$9,627,385.05
Bingo License Fee	\$20,780.00	Travel In-State	\$73,800.55
Bingo Hall Provider License	\$4,250.00	Travel Out-of-State	\$124,562.97
Bingo Supplier License	\$2,000.00	Supplies	\$85,560.35
Bingo Manufacturer License	\$4,000.00	Professional Development	\$73,223.17
Level 1 Occupational License Application Fee	\$42,000.00	Communication Services & Supplies	\$282,426.11
Level 2 Occupational License Application Fee	\$197,325.00	Professional Services	\$279,863.19
Supplier Level 2 Occupational License Application Fee	\$7,350.00	Housekeeping & Janitor Services	\$1,350.00
Supplier Level 2 Annual Occupational License Renewal	\$28,850.00	Maintenance & Repair Services	\$182,906.34
Gaming License Renewal Fee	\$450,000.00	Computer Equipment	\$104,941.68
Level 1 Occupational License Renewal Fee	\$12,000.00	Office Equipment	\$2,641.76
Level 2 Occupational License Renewal Fee	\$459,775.00	Other Equipment	\$4,107.90
Supplier License Application Fee	\$15,000.00	Equipment Rental & Leases	\$1,342.37
Supplier Annual License Renewal Fee	\$110,000.00	Building Lease Payments	\$454,583.83
Replacement Gaming License	\$21,270.00	Miscellaneous Expenses	\$8,758.03
Class A - Key License Renewal Fee	\$39,516.66	Total MGC Expenses	\$25,100,770.91
Supplier Key & Level 1 Application Fee	\$46,000.00		
Supplier Key & Level 1 License Fee	\$25,700.00	Other Expense & Transfers	
Fantasy Sports Licenses	\$23,446.43	Attorney General Salaries	\$114,640.00
Liquor License	\$6,500.00	Attorney General Expense & Equipment	\$34,944.00
Total License Fees	\$2,085,763.09	MSHP Vehicle Maintenance	\$303,291.36
Reimbursements		MSHP Gasoline	\$388,836.78
MGC Reimbursement - Company Background	\$18,859.09	MSHP Automotive Tech PS	\$17,301.90
MGC Reimbursement - Level 1 Background	\$75,349.58	MSHP Administration	\$488.90
MGC Reimbursement - Supplier Background	\$281,205.79	MSHP Academy PS	\$162,250.87
MGC Reimbursement - Enforcement	\$17,233,401.00	MSHP Academy E&E	\$59,024.13
Total Reimbursements	\$17,608,815.46	MSHP Admin PS	\$33,551.49
Other Income		MSHP Institution	\$29,683.00
Admission Fees	\$40,826,259.00	Vehicle Replacement	\$238,381.00
Gaming Commission Administrative Income	\$36.28	Refunds	\$5,000.00
Time Deposits Interest	\$1,830.91	Juvenile Court Diversion	\$488,974.80
US/Agency Securities Interest	\$17,993.14	Total Other Expenses & Transfers	\$1,876,368.23
Employee Personal Expense Reimbursement	\$277.77		
Appropriated Transfer In	\$4,815.90	Appropriated Transfers	
Vendor Refunds	\$25.00	Veteran's Commission CI Trust Fund	\$23,602,995.44
Other Refunds	\$3.87	Missouri National Guard Trust Fund	\$4,000,000.00
Rebates	\$3,530.79	Missouri College Guarantee Fund Transfer	\$5,000,000.00
Total Other Income	\$40,854,772.66	Compulsive Gamblers Fund Transfer FY 2017	\$100,000.00
		Cost Allocation Plan Transfer to General Revenue	\$506,660.00
		Total Appropriated Transfers	\$33,209,655.44
Total All Revenue	\$60,549,351.21		
		Total All Expenses & Transfers	\$60,186,794.58
		BalanceCash less Payables	\$2,465,552.07
		Add Miscellaneous Deductions Payable	\$18.00
		Cash Balance*	\$2,465,570.07

^{*}On July 25, 2017 the remaining cash balance was distributed to the Veteran's Commission Capital Improvement Trust Fund

Charitable Gaming

Charitable Gaming includes licensed bingo and other associated games such as pull-tabs, merchandise coin boards, and event tickets. Bingo was legalized in 1980 and came under the Missouri Gaming Commission on July 1, 1994. The operation of bingo and the other associated games is restricted to qualified licensed religious, charitable, fraternal, veteran, and service organizations. The Charitable Games Division also licenses hall providers, suppliers, and manufacturers of bingo products.

All proceeds over and above the actual cost of conducting bingo must be used for charitable, religious, or philanthropic purposes of the organization, and no part of the net earnings may inure to the benefit of any individual member of the organization. Bingo proceeds collected by not-for-profit organizations are used to fund various projects such as veterans homes, drug awareness programs, prevention of child abuse, cancer care and research, Alzheimer's care and research, Boy & Girl Scouts, various religious organizations, scholarships, sight and hearing care for impoverished citizens, and many more.

More than \$100 million has been generated in tax revenue since bingo was legalized. The chart below represents the actual tax reported for bingo paper and pull-tabs for the past five fiscal years. All bingo tax is deposited into the Proceeds for Education Fund. Although pull-tab sales have fluctuated, a comparison of tax paid per file period continues to show a decline in the overall taxes reported for bingo paper and pull-tab sales combined.

Actual Tax Reported For File Period											
YEAR	FY13	FY14	FY15	FY16	FY17						
PAPER	\$1,082,969.37	\$952,436.66	\$905,442.01	\$885,509.67	\$820,607.40						
PULL-TAB	\$975,659.12	\$866,789.11	\$871,079.93	\$861,580.95	\$830,425.39						
TOTAL	\$2,058,628.49	\$1,819,225.77	\$1,776,521.94	\$1,747,090.62	\$1,651,032.79						

The charts below reflect the total bingo taxes deposited and the total number of licensees over the past four years. The bingo tax deposited is different than the tax reported per file period because of the due date of reporting. Reports are due the last day of the month following the month in which the bingo card or pull-tab was sold; therefore, the tax collected for certain file periods during the fiscal year may be included in different fiscal year deposits.

Total Deposits into Proceeds For Education											
Year	FY14	FY15	FY16	FY17							
Tax Collected	\$1,810,598.95	\$1,770,286.18	\$1,705,122.35	\$1,751,735.76							
Interest Earned	\$3,973.06	\$1,145.51	\$872.94	\$663.32							
Total	\$1,814,572.01	\$1,771,431.69	\$1,705,995.29	\$1,752,399.08							

TYPE OF LICENSE	FY14	FY15	FY16	FY17
REGULAR BINGO	274	256	245	227
SPECIAL BINGO (Valid for one event from 1 to 7 days)	258	304	285	278
ABBREVIATED PULL-TAB (Valid for 24 hours, limit 15 per calendar year)	143	135	101	130
SUPPLIER	2	2	2	1
MANUFACTURER	7	6	5	5
HALL PROVIDER	86	75	73	68

Fantasy Sports Contests

The Missouri Fantasy Sports Consumer Protection Act went into effect August 28, 2016. Fantasy sports companies who submitted an application by October 1, 2016 are able to continue operations until a determination is made if their companies are deemed suitable for licensure in Missouri. By the October 1st deadline six fantasy sports companies applied to be licensed in Missouri. As the regulatory body, the MGC will monitor the newly regulated fantasy sports operations and internal processes closely and make recommendations if necessary. Below are the fantasy sports companies operating in Missouri. New applications are expected in this next fiscal year.

Company	Web Address	Status
DraftKings Inc.	www.draftkings.com	Application Pending
FanDuel Inc.	www.fanduel.com	Application Pending
FantasyDraft	www.fantasydraft.com	Application Pending
RealTime Fantasy Sports Inc.	www.RTSports.com	Application Pending
SportsHub Technologies, LLC dba CDM Sports	www.dcdmsports.com	Application Pending

ITeam Network, LLC withdrew its application on December 20, 2016.

Fantasy Sports Contest Operator	Annual Operation Fees 2016
DraftKings, Inc.	\$125,154.00
FanDuel	103,275.00
Fantasy Draft, LLC	46.31
Iteam Network, LLC (Inactive in MO)	116.39
RealTime Fantasy Sports, Inc.**	0.00
SportsHub Technologies, LLC dba CDM Sports	343.43
Total	\$228,935.13

^{*}The first operation fees were collected for the FY 2017. This time period reflects August 28, 2016 through December 31st 2016.

^{**}RealTime Fantasy Sports, Inc.'s amount of winnings paid exceeded the amount of entry fees collected for this time period.

Missouri State Highway Patrol

The Gaming Division, pursuant to a memorandum of understanding with the Missouri Gaming Commission, provides criminal and regulatory enforcement of gaming operations within the state. Under the command of Captain Larry W. Plunkett, Jr., the division is divided into four sections: Administrative Services, Investigations, Eastern District Enforcement and Western District Enforcement. The Gaming Division is one of the Highway Patrol's largest divisions, with an authorized strength of 128 uniformed members and three civilians. The staffing of 128 troopers assigned to the Gaming Division does not impact or reduce the number of troopers assigned to patrol Missouri roadways, as allocated by the legislature.

The Gaming Division was established on May 1, 1994, by order of Colonel Fred M. Mills, and was the first new division established within the Patrol since the creation of the Division of Drug and Crime Control in 1983. Strict criminal and regulatory enforcement, as well as meticulous investigations are essential elements to the successful regulation of legalized gambling in Missouri. Because of its history of service with distinction and integrity, the Patrol was given the responsibility of providing investigative, regulatory and criminal law enforcement services, which ultimately police the gaming industry.

The Administrative Services Section, under the supervision of Lieutenant Mark A. Bielawski, oversees criminal records, case management, motor equipment/fleet management, training, overtime, recruiting, personnel actions and special projects.

The Investigative Section, under the supervision of Lieutenant Edward J. Aylward, is divided into two units: the Investigative Unit and the Charitable Games Unit. The Investigative Unit conducts extensive background investigations to determine the suitability of licensees, suppliers and vendors. The Charitable Games Unit oversees 233 licensed bingo operators and is also charged with conducting background investigations on both charitable gaming and riverboat supplier companies. The Investigation Section also oversees the collection and preservation of evidence.

The Enforcement Section is divided into two districts. The Eastern District is under the supervision of Lieutenant John M. Enderle. The Western District is under the supervision of Lieutenant Andrew O. Tourney. Officers assigned to the Enforcement Units are responsible for enforcing both Missouri criminal statutes and Missouri Gaming Commission regulations on the 13 licensed casino properties.

All four sections of the Patrol's Gaming Division are provided clerical support from Administrative Office Support Assistant, Ms. Jonna R. Farley; Clerk Typist, Ms. Rachel M. Thowe; and Clerk Typist, Mrs. Rebecca L. Libbert.

The following chart depicts arrests for all casinos statewide:

	2017 MSHP-GD FISCAL YEAR CASINO ARRESTS												
BOAT	JUL	AUG	SEP	ОСТ	NOV	DEC	JAN	FEB	MAR	APR	MAY	JUN	TOTALS
Ameristar KC	57	79	55	53	71	76	83	97	140	88	77	59	935
Ameristar SC	43	32	16	10	49	27	38	18	44	12	51	6	346
Argosy	20	18	23	40	18	37	71	77	48	53	38	33	476
Harrah's NKC	15	13	17	9	42	16	3	24	28	12	13	22	214
Hollywood - STL	14	14	12	26	7	23	29	12	11	18	19	18	203
Isle of Capri - Boonville	3	3	3	9	3	3	4	5	4	3	7	1	48
Isle of Capri - Cape	6	8	18	7	2	20	5	9	14	16	28	16	149
Isle of Capri - KC	18	17	39	32	21	15	37	31	39	75	36	39	399
Lady Luck/ IOC	1	2	2	3	2	0	4	3	0	1	1	0	19
Lumiere Place	109	148	64	110	68	85	139	81	121	142	120	145	1332
Mark Twain	0	2	3	6	5	0	4	12	5	5	6	1	49
River City	59	51	56	67	95	129	59	154	138	102	89	102	1101
St. Jo Frontier	3	0	1	3	4	1	2	2	0	7	3	2	28
TOTALS	348	387	309	375	387	432	478	525	592	534	488	444	5299


Ameristar Casino Kansas City

General Manager: Keith Henson 3200 N. Ameristar Drive Kansas City, Missouri 64161 (816) 414-7000 Date Licensed: December 19, 2000 Gaming Space: 140,000 Square Feet Electronic Gaming Devices: 2,131 Table Games: 72 Buffet, (5) Specialty Restaurants, Deli, & Food Court Parking Garage 184-Room Hotel 18-Screen Movie Theatre, Concert Hall, Meeting Space Total Capital Investment in Property since Company Purchase: \$467,071,914 Total Capital Investment in Property for Fiscal Year: \$6,401,212 Total Employee Compensation: \$35,806,345 Real Estate/Personal Property Tax: \$4,793,593 State Sales Tax: \$2,622,473 State Withholding Tax on Jackpots: \$1,953,886 Federal Withholding Tax on Jackpots: \$2,259,872 City Lease Payments: \$157,095 Charitable Donations: \$42,458 Total Employment: 1,090 Minority Employment: 446 Female Employment: 481

City of Kansas City, MO

Equipment		Actual Y 2015-16	F	Adopted Y 2016-17	Adopted FY 2017-18		
City Fleet Replacement Channel 2 TV Equipment Smart Cities Initiative	\$	3,639,831 63,913	\$	3,609,408 63,913 431,000	\$	2,464,307 63,913 409,812	
Equipment Total:	\$	3,703,744	\$	4,104,321	\$	2,938,032	
Capital Maintenance							
Streetlight System	Φ.	0.000.000	Φ.	0.000.000	•		
Streetlight Upgrade Debt Service Subtotal:	\$	2,803,999 2,803,999	\$ \$	3,699,830 3,699,830	\$ \$	•	
Public Facilities							
Tree Trimming	\$	1,359,928	\$	1,372,512	\$	1,019,611	
Street Maintenance		1,477,932		-		-	
City Market Debt Service		415,473		413,688		412,908	
Soccer Village		721,671		-		-	
Kemper Arena		67,241		-		-	
Public Garages Debt Service		2,724,709		3,280,023		3,636,517	
HOK Sport Garage Debt		290,472				587,090	
Kauffman Performing Arts Center Garage Debt Service		-		309,626		3,905,842	
Subtotal:	\$	7,057,425	\$	5,375,849	\$	9,561,968	
Capital Maintenance Total:	\$	9,861,424	\$	9,075,679	\$	9,561,968	
Total Gaming Funds Allocated:	\$	13,565,168	\$	13,180,000	\$	12,500,000	

SOURCE: City of Kansas City



Performing Arts Center Parking Garage

Improvements
Accomplished from
Local Gaming
Revenues

Kansas City's Government Channel 2 Control Room -- Equipment



Ameristar Casino St. Charles

General Manager: Howard (Ward) Shaw 1 Ameristar Blvd. St. Charles, Missouri 63301 (314) 940-4300 Date Licensed: December 19, 2000 Gaming Space: 130,000 Square Feet Electronic Gaming Devices: 2,422 Table Games: 72 Buffet, (6) Specialty Restaurants & Deli 397-Room Hotel, Spa Meeting space, Ballrooms Parking Garage Total Capital Investment in Property since Company Purchase: \$836,657,121 Total Capital Investment in Property for Fiscal Year: \$17,153,247 Total Employee Compensation: \$53,991,297 Real Estate/Personal Property Tax: \$7,264,756 State Sales Tax: \$3,312,626 State Withholding Tax on Jackpots: \$3,025,210 Federal Withholding Tax on Jackpots: \$2,918,892 Charitable Donations: \$77,446 Total Employment: 1,566 Minority Employment: 637

CITY OF ST. CHARLES	
Actual	Budget
DESCRIPTION CY 2016	CY 2017
Stormwater Projects: Debt Service - Stormwater Bonds \$ 756,723	3 \$ 6,666
Field Engineered / Inter Divisional Program (FEID Program)	120,000
NPDES Phase II Program 20,268	
Creekbank Stabilization 89,067	
Barthel/ N Main Drainage Improvements 98,478	
Boschert Creek Levee Study 43,255	-
Randolph Street Storm Outfall 5,985	5 -
MO Flood Gates #1 36,512	-
Pearl Ridge Detention Base Rock Ditch 26,150	-
Cole Creek Flood Reduction 78,667	
Rio Vista/S 5th St Culvert Replacement 101,025	
Dump Truck w/ Plow & Spreader -	101,500
Street Projects:	
Comprehensive Curb and Gutter Program 112,023	
Street Surface Repairs - Asphalt 434,532	
Street Surface Repairs - Concrete 289,208	
370 Pedestrian Bridge 43,753	
S Main St Fill Site 14,278	
Unidentified Street Projects 13,779	
Friedens at 94 Reconstruction 25,972	
Additional Pavement Thickness In New Subdivisions 75,998	
Concrete & Asphalt Street Repair - Backlog Elimination -	1,000,000
Elm Point Industrial Rumble Strips 4,974	
370 & Mell Wetter Pkwy Interchange Study 4,294	
Truman Road Reconstruction - S Main Street Sidewalk Extension -	425,000
Zumbehl / Friedens Slab Repalcement -	80,000
	300,000
MO 370 Bicycle Pedestrian Barriers - Convention Center Boulevard Extension -	500,000 20,000
Muegge Road Interchange at MO 94 / MO 364	700,000
Veterans Memorial Parkway Right Turn Lane -	12,500
Preliminary Design for Outside Funding 9,268	
Dump Truck with Plow & Spreader -	194,000
Office Equipment 9,970	
Signal Maintenance 1,108	
Annual Street Light Maintenance 22,687	
Street Lighting Projects - New Installations 2,633	
Annual Gas Light Maintenance 27,140	
Streetlight Painting 27,733	
LED Street Name ID Signs 31,140	
St, Charles Bicycle Pedestrian Network -	6,000
Traffic Signal Conflict Monitor MMU Tester	12,000
Facilities Maintenance:	
Senior Center Improvements 1,825	10,000
Replace Building Maintenance Vehicles -	30,000
Clerk's Office Remodel -	25,000
Police Department:	
Personnel Costs 5,306,435	4,783,646
Fire:	
Personnel Costs 3,127,065	2,840,354
Economic Development/Redevelopment:	
Economic Development Fund 5,995	
Arena Project 240,000	240,000
Bangert Island 87,500	87,500
Foundry Art Center- Debt Service/ Parking Lot Lease 165,000	165,000
Community Development	
Façade Improvement 32,501	
\$ 11,372,941	\$ 12,129,166

SOURCE: City of St. Charles

Pearl Ridge Detention Base Rock Ditch

Improvements
Accomplished from
Local Gaming
Revenues

Female Employment: 733



Argosy Riverside Casino

General Manager: Samir Mowad

777 NW Argosy Parkway Riverside, Missouri 64150

(816) 746-3100

Date Licensed: June 22, 1994 Gaming Space: 62,000 Square Feet Electronic Gaming Devices: 1,518

Table Games: 39

Buffet, (3) Specialty Restaurants, Deli, & Coffee House

258-Room Hotel, Spa Meeting Space Parking Garage

Total Capital Investment in Property since Company

Purchase: \$81,013,565
Total Capital Investment in Property for
Fiscal Year: \$4,740,634

Total Employee Compensation: \$31,884,001 Real Estate/Personal Property Tax: \$2,794,511

State Sales Tax: \$1,108,731

State Withholding Tax on Jackpots: \$1,569,772 Federal Withholding Tax on Jackpots: \$1,800,443

City Lease Payments: \$4,333,164 Charitable Donations: \$97,664 Total Employment: 776 Minority Employment: 330 Female Employment: 383 16 Masks with Cameras, 20 SCUBA Air Paks, 38 SCBA Bottles, SCBA Filling Station and Compressor





Public Works Tractor

Improvements
Accomplished
from
Local Gaming
Revenues

\$ 3,442,147

City of Riverside

Assistance to Other Entities		Equipment Purchases	
Northland Health Care	\$ 35,000	Public Works Equipment/Vehicles	\$ 153,842
Miles of Smiles	15,000	Police Equipment/Vehicles	89,994
Transitional Housing	15,000	Computer Equipment	52,571
Platte Senior Services	20,000	Fire Equipment/Vehicles	330,089
American Red Cross	3,000	Economic Development	
Synergy	7,500	900 Acre Commerical Park	\$ 1,360,454
Park Hill School District	23,500	Community Services	
MOCSA	5,000	Ambulance Services for Residents	\$ 83,353
YMCA Scholarships	3,000	Transit Services for Residents	14,812
Northland Childhood Hunger	2,500	City Wide Trash Collection	73,929
Major Thoroughfare/Infrastructure		Swimming Lessons	7,160
Street Maintenance Program	\$ 777,425	Residents Community Center	226,673
41st & Helena	21,612	Memberships	
Other Improvements		Senior Christmas Dinner	2,720
Other Facility Improvements	\$ 116,253	National Night Out	1,760

Total for FY 2016-2017

Source: City of Riverside

Harrah's North Kansas City

General Manager: Darren VanDover

One Riverboat Drive

North Kansas City, Missouri 64116

(816) 472-7777

Date Licensed: September 22, 1994 Gaming Space: 63,300 Square Feet Electronic Gaming Devices: 1,309

Table Games: 63

Buffet, (3) Specialty Restaurants, Coffee House

392-Room Hotel Meeting Space Parking Garage

Total Capital Investment in Property since Company

Purchase: \$445,675,148 Total Capital Investment in Property for Fiscal Year: \$3,371,758

Total Employee Compensation: \$35,650,552 Real Estate/Personal Property Tax: \$3,020,041

State Sales Tax: \$1,604,723

State Withholding Tax on Jackpots: \$2,029,748 Federal Withholding Tax on Jackpots: \$1,624,620

City Lease Payments: \$3,039,737 Charitable Donations: \$189,132 Total Employment: 1,015

Minority Employment: 398 Female Employment: 488 City of North Kansas City

		015-16 Actual openditures		FY 2016-17 ended Budget		FY 2015-1		An
Services					Equipment			
Public Relations					Fire Department			
Business Council	\$	25,071	\$	27,500	Staff Car - Chief	\$	-	\$
Employee Wellness Program		21,784		25,100	Breathing Apparatus (27) Grant & Match		43,243	
Regional Forensic Lab		44,500		44,500	Advance Life Support Training Mannequin		24,271	
Total Public Relations	\$	91,356	\$	97,100	Ambulance Cot		16,599	
Services					Firefighter Personal Protective Equip.		37,013	
Unanticipated Legal Fees	\$	38,155	\$	20,000	Bullex Bullseyer Training System		-	
Single Audit Costs		-		25,000	Mechanical CPR		-	
Designing/Engineering		-		20,000	KCMO Fire Dispatch Equipment		-	
Professional Services		9,173		150,000	Bi-Directional Radio Repeaters (3)		-	
Rental - 1041 Burlington		10,844		-	Police Department			
General Liability Insurance		13,000		16,000	Fitness Equipment		10,250	
Parks Operational Costs		33,822		32,000	Body Worn Video Cameras		-	
Trash Hauling		259,380		259,000	Firing Range - Siding & Linatex		26,893	
Contingencies		4,171		200,000	Trunarc Analyzer		-	
Total Services	\$	459,900	\$	819,100	Mobile License Plate Recognition		-	
Capital Outlay					Police Vehicles		168,388	
Land Acquisition					Level IV Ballistic Shield		-	
Unanticipated Land Acquisition	\$	-	\$	250,000	PW - Bldgs. & Grounds			
Demolish Purina Mill		6,244		3.000.000	Riding Mowers - (2)		27,916	
Hillside Acquisition				35,000	Total Equipment	\$:	354,573	\$
Armour Road Redevelopment Area		3,795,965		16,737,789	Information Technology			
Total Land Acquisition	\$	3,802,209	\$	20.022.789	Fire Department			
Land Improvements					Fire Prevention Codes Field Reporting	\$	5,090	\$
City Wide Projects					Interdepartmental			
Beautification Projects	\$	98	\$	-	Computer Replacements / All Departs.		21,677	
Total Land Improvements	\$	98	\$	-	I pad for Council Meetings		4,247	
Buildings					Office365 Software		30,709	
Administration					Telephone System Replacement		78,243	
Parks & Recreation Center	s		s	2,367,394	Video Equipment for Council Sessions		35,000	
Total Buildings	-		÷	2.367.394	San Storage System			
Building Improvements	*	-	•	2,301,334	Virtual Desktop		_	
Fire Department					Incode Upgrade		-	
Carpet for Both Stations	\$		s	35.136	Total Information Technology	\$	174,966	\$
Station #1 Generator	Ψ		Ψ	150,000	Infrastructure			
Exhaust Systems (Both Stations)				85.000	Administration			
Apparatus Bay Doors (Both Stations)				235.000	Downtown Streetscape Improvements	\$	-	\$
Police Department		_		200,000	Burlington Improvements Phase 1		-	
Community Room AV Upgrade				48.000	Total Infrastructure	\$		\$
City Hall HVAC Upgrade		-		30,000	Partnerships			
PW - Bldgs. & Grounds				30,000	River Bed Degradation Study	\$	10,000	\$
*		040.740		05.000	Total Partnerships	\$	10.000	\$
LED Lighting Retrofit	s	218,749 218,749	\$	25,000 608.136	Interfund Transfers Out			
Total Building Improvements	\$	218,749	\$	608,136	Transfer to Community Center	\$ 5	545,228	\$
					Transfer to Park Fund - Operations		105,538	
					Transfer to Library		94,507	
					Transfer to Pension Fund		-	
					Transfer to Communications Fund			

SOURCE: City of North Kansas City

New Apparatus Bay Doors at Fire Station One



Transfer to Transportation

TOTAL EXPENDITURES

Transfer to WPC Total Interfund Transfers Out

Improvements Accomplished from **Local Gaming** Revenues

FY 2016-17

37.000

40,000 110,000

46,335

23,600 23,000

88,200 11,000

458,135

25,000

100 000 100,000

265.000

60.000

1,434,510

3,279,725

158 280

13,633,000

17,293,598

257.699

1,081,910 \$

10,000

Hollywood Casino

General Manager: Todd George

777 Casino Center Drive

Maryland Heights, Missouri 63043

(314) 770-8100

Date Licensed: March 11, 1997 Gaming Space: 120,000 Square Feet Electronic Gaming Devices: 1,999

Table Games: 83

Buffet, (5) Specialty Restaurants, Coffee House

502-Room Hotel Meeting Space Parking Garage

Total Capital Investment in Property since Company

Purchase: \$94,105,850

Total Capital Investment in Property for

Fiscal Year: \$14,912,595

Total Employee Compensation: \$41,196,160

Real Estate/Personal Property Tax: \$11,465,608

State Sales Tax: \$1,724,335

State Withholding Tax on Jackpots: \$2,660,456

Federal Withholding Tax on Jackpots: \$2,184,318

Charitable Donations: \$220,931
Total Employment: 1,140
Minority Employment: 549
Female Employment: 538

City of Maryland Heights

General Fund Operating expenses-Police Department	<u>2016</u> \$1,700,000	2015 \$1,600,000
Other operating costs	2,600,000	2,500,000
. 0	4.300.000	4.100.000
Total Operating Expenses	, ,	,,
Residential trash,recycling, and yard waste services Total General Fund	1,880,072	1,880,081
Total General Fund	6,180,072	5,980,081
Capital Improvements		
Street maintenance-concrete and asphalt	888,691	861,843
Right-of-way enhancements		46,130
Fee Fee Road	113,283	0
Grissom Drive	148,186	0
Various sidewalk projects	324,914	281,492
Other street improvements	23,909	0
Government Center modifications		22,045
Dorsett Road "great streets" implementation		149,337
Progress Parkwaycity's share	41,163	1,083,162
Delord Ave	21,266	76,992
Adie Road-city's share	1,177,868	656,354
Public Works Dump Trucks	138,046	152,982
Capital project management	414,089	477,517
Total Capital Improvement Expenditures	3,291,415	3,807,854
Community Center Construction		500,000
Total expenditures of gaming funds	\$9,471,487	\$10,287,935
Total experiuntales of gaining funds	Ψ3,471,407	ψ10,207,333
Summary of gaming taxes received and used 2015-16	\$19,759,422	
Total expenditures 2015-16	\$20,576,236	
Total gaming taxes received 2015-16	\$816,814	
Increase in Reserves due to Gaming Taxes		

NEW COMMUNITY CENTER

The City of Maryland Heights recently completed the construction of a new 93,000 square foot community center at a total cost of \$30 million. Half the cost was financed with issuance of debt."

General Fund Reserves provided over \$12.5 million of the funding made possible by gaming taxes.

SOURCE: City of Maryland Heights



New Maryland Heights Community Center



Isle of Capri - Boonville

General Manager: Kenneth Ostempowski

100 Isle of Capri Boulevard Boonville, MO 65233 (660) 882-1200

Date Licensed: December 6, 2001 Gaming Space: 28,000 Square Feet Electronic Gaming Devices: 894

Table Games: 21

Buffet, (2) Specialty Restaurants
Meeting Space, Ballroom
140-Room Hotel

Total Capital Investment in Property since Company

Purchase: \$124,868,000

Total Capital Investment in Property for

Fiscal Year: \$4,394,000

Total Employee Compensation: \$12,908,000 Real Estate/Personal Property Tax: \$583,000

State Sales Tax: \$342,000

State Withholding Tax on Jackpots: \$849,000

Federal Withholding Tax on Jackpots: \$1,320,000 Charitable Donations: \$26,000

Total Employment: 457 Minority Employment: 81 Female Employment: 248 City of Boonville

	FY2016-17		FY2016-17
Audit Fees	\$ 1,000	ADA Projects	\$ 7,403
Howard County Sheriff's Department	27,000	Bull Dozer Down Payment	65,469
Howard County Prosecuting Attorney	15,000	Skid Loader Lease	9,000
New Franklin Police Department	10,000	Pick-Up Truck	32,453
Cooper County Sheriff's Department	40,000	Mower	12,643
Cooper County Prosecuting Attorney	27,000	Science Hall Building Rehab	450,426
MUSTANG Drug Task Force	20,000	UV System - Water Plant	411,864
City of Blackwater	1,000	Scum Baffle Replacement at Wastewater Plant	44,000
City of Bunceton	1,000	Clarifier Rehab - Wastewater Plant	34,950
City of Pilot Grove	1,000	Snow Plow, Salt Spreader	13,940
Clean Clearwell Water Plant	9,500	Contribution to Local Economic Development Agency *	1,000,000
Summer Recreation Program	6,633	Transfer General Funds – Operation	680,000
Baseball Field Turf Upgrade	5,318	Debt Service – COP's	740,321
City Tree Maintenance Program	19,450	Brick Street Repairs	150,000
Police Cars (2)	54,185	IT/Computer System Upgrades	42,651
Drainage Projects	48,384	Gators (2)	32,740
Street Improvement Project	390,592	Leaf Vacuum	6,320
Demolitions - Dangerous Buildings	12,585	Kemper Campus Sidewalk and Parking Improvements	39,352
Insurance Costs - Kemper Campus	27,201	Various	42,047
		Total	tol \$ 746 040

Total \$ 716,848

*Funds for this item had been accumulated in prior years

SOURCE: City of Boonville



Kemper Campus Science Hall Building Renovations



Isle of Capri - Cape Girardeau

General Manager: Lyle Randolph 777 North Main Street

Cape Girardeau, MO 63701

(573) 730-7777

Date Licensed: October 30, 2012 Gaming Space: 38,600 Square Feet Electronic Gaming Devices: 867

Table Games: 26

Buffet, (3) Specialty Restaurants

Meeting Event Center

Total Capital Investment in Property since Company

Purchase: \$134,072,704

Total Capital Investment in Property for

Fiscal Year: \$3,824,527

Total Employee Compensation: \$13,177,212 Real Estate/Personal Property Tax: \$1,118,084

State Sales Tax: \$411,891

State Withholding Tax on Jackpots: \$643,163 Federal Withholding Tax on Jackpots: \$816,204

Charitable Donations: \$257,563

Total Employment: 424 Minority Employment: 97 Female Employment: 198

City of Cape Girardeau

Casino Funded Projects/Programs	Y 2016-17 Expenses	Y 2017-18 Allocated
Innovation Fund - 20% to 30%*		
E-ticketing system for Police Department	\$ 6,240	
Tablet/printer for Fire Inspector	\$ 1,860	
Mobile terminals for Fire	\$ 252	
Parks Registration Software	\$ 14,536	
Radio Interoperability	\$ 68,066	
Web site update	\$ 9,750	
Drone Project	\$ 26,828	
Plan Review Software and Equipment		\$ 233,700
Police Body Cameras		\$ 54,000
Hybrid automated side-loading trash collection vehicle		\$ 400,000
Capital Improvement Fund - 30% to 60%*		
Greater Cape Business Park property purchase payment	\$ 460,000	\$ 460,000
New Transfer Station	\$ 514,435	
New Police Station	\$ 2,491,174	
Public Safety Equipment	\$ 54,967	\$ 69,527
Public Art - Fountain Street Roundabout	\$ 70,524	
Fire SCBA Equipment	•	\$ 1,006,819
Market Study	\$ 6,000	, , .
Legacy Foundation Endowment Fund - 10% to 20%*		
Adjacent Community Fund for Regional Economic Development - 3%*		
County of Cape Girardeau	\$ 52,240	\$ 54,144
City of Jackson	\$ 33,859	\$ 31,680
City of Scott City	\$ 10,641	\$ 10,176
Early Casino Projects*		
Community Garden	\$ 4,948	
Accelerated Tree Planting	\$ 7,025	
Sidewalk Connection on Kingsway to LaCroix Trail	\$ 10,692	
Police Station Space Study	\$ 3,030	
Walking trail lighting/widening	\$ 3,500	
Riverfront Matching Fund - 8% approx. Old Town Cape	\$ 202,267	\$ 195,000
•	\$ 4,052,834	\$ 2,515,046

* Expenditures reflect revenues received in prior fiscal years

SOURCE: City of Cape Girardeau



New Police Station - Architectural

New Police Station - Construction



Isle of Capri - Kansas City

General Manager: Todd Steffen

1800 E. Front Street

Kansas City, Missouri 64120

(816) 855-7777

Date Licensed: June 6, 2000 Gaming Space: 45,300 Square Feet Electronic Gaming Devices: 972

Table Games: 17

Buffet, (2) Specialty Restaurants

Parking Garage

Total Capital Investment in Property since Company

Purchase: \$106,161,762
Total Capital Investment in Property for

Fiscal Year: \$7,013,244

Total Employee Compensation: \$16,872,491 Real Estate/Personal Property Tax: \$390,200

State Sales Tax: \$372,703

State Withholding Tax on Jackpots: \$350,012

Federal Withholding Tax on Jackpots: \$712,331

City Lease Payments: \$3,054,062 Charitable Donations: \$1,080 Total Employment: 363

Minority Employment: 184 Female Employment: 178 City of Kansas City, MO

Equipment	Actual FY 2015-16			Adopted Y 2016-17	Adopted FY 2017-18		
City Fleet Replacement Channel 2 TV Equipment Smart Cities Initiative	\$	3,639,831 63,913	\$	3,609,408 63,913 431,000	\$	2,464,307 63,913 409,812	
Equipment Total:	\$	3,703,744	\$	4,104,321	\$	2,938,032	
Capital Maintenance							
Streetlight System	•		•		•		
Streetlight Upgrade Debt Service	\$	2,803,999	\$	3,699,830	\$	-	
Subtotal:	\$	2,803,999	\$	3,699,830	\$		
Public Facilities							
Tree Trimming	\$	1,359,928	\$	1,372,512	\$	1,019,611	
Street Maintenance		1,477,932		-			
City Market Debt Service		415,473		413,688		412,908	
Soccer Village		721,671		-			
Kemper Arena		67,241		-		-	
Public Garages Debt Service		2,724,709		3,280,023		3,636,517	
HOK Sport Garage Debt		290,472				587,090	
Kauffman Performing Arts Center Garage Debt Service		-		309,626		3,905,842	
Subtotal:	\$	7,057,425	\$	5,375,849	\$	9,561,968	
Capital Maintenance Total:	\$	9,861,424	\$	9,075,679	\$	9,561,968	
Total Gaming Funds Allocated:	\$	13,565,168	\$	13,180,000	\$	12,500,000	

SOURCE: City of Kansas City



Improvements
Accomplished from
Local Gaming
Revenues

Entrance to Kansas City's City Market

> Smart City Kiosk Downtown by Sprint Center







Lady Luck Casino Caruthersville

General Manager: Anthony Rohrer
777 E. 3rd Street
Caruthersville, Missouri 63830
(573) 333-1000
Date Licensed: April 27, 1995
Gaming Space: 21,400 Square Feet
Electronic Gaming Devices: 512
Table Games: 9
(1) Specialty Restaurant
RV Park
Total Capital Investment in Property since Company
Purchase: \$61,060,781
Total Capital Investment in Property for
Fiscal Year: \$1,635,018
Total Employee Compensation: \$7,359,752
Real Estate/Personal Property Tax: \$340,540
State Sales Tax: \$129,122
State Withholding Tax on Jackpots: \$195,312
Federal Withholding Tax on Jackpots: \$215,628
Charitable Donations: \$11,168
Total Employment: 232
Minority Employment: 72
Female Employment: 121

City of Caruthersville

GAMING REVENUE EXPENDITURES	15-16 ACTUAL	16-17 ACTUAL	17-18 BUDGET
Water/ Wasterwater Improvement			
Magnolia Project	\$ 23,000.00		
Plant Upgrades	\$ 36,015.00	\$ 63,322.04	\$ 22,000.00
10th St. Sewer Project	\$ 23,900.00		
Lincoln Sewer Project	\$ 39,200.00		
Drain Cleaning/Flushing	\$ 43,895.00		
Rotors	\$ 46,200.00	\$ 50,000.00	
East 7th St. Drainage/Maple			\$ 115,000.00
Clarifier/Catwalk			\$ 55,000.00
Street Improvements			
Miscellaneous Street Improvements	\$ 133,760.00	\$ 201,790.00	\$ 380,000.00
Dump Truck		\$ 54,897.07	
Tractor	\$ 6,341.35		
Snowplow	\$ 20,772.89		
Backhoe	\$ 88,871.00		
Public Safety			
Fire Hydrants			\$ 15,000.00
Additional Police Officers	\$ 65,000.00	\$ 133,760.00	
Police Computer Software	\$ 7,200.00	\$ 7,000.00	
Police Cars/Equipment	\$ 38,007.00	\$ 34,000.00	\$ 28,000.00
Fire Tanker Truck			\$ 20,000.00
Safety Glass/City Hall		\$ 30,000.00	
Safety Glass/City Buildings			
Fire Helments/Equipment	\$ 12,273.93	\$ 13,000.00	
Breathing Apparatus			\$ 82,000.00
Other Infrastructure			
Sidewalks		\$ 35,000.00	\$ 25,000.00
Tennis Courts			
Riverfront Development		\$ 16,840.00	
Armory Roof	\$ 4,014.00		
Administration software/equipment		\$ 4,025.00	
Economic Development		\$ 35,000.00	\$ 22,000.00
Skate Park			
Airport Improvements	\$ 17,045.21		
Cupples Building/Three Rivers College	\$ 24,000.00	\$ 45,000.00	
Park Equipment		\$ 15,000.00	
Recreation Equipment	\$ 34,673.57		
TOTAL	\$ 664,168.95	\$ 738,634.11	\$ 742,000.00

SOURCE: City of Caruthersville

Lumière Place

General Manager: Brian Marsh

999 N. Second Street St. Louis, MO 63102 (314) 881-7777

Date Licensed: December 19, 2007 Gaming Space: 75,000 Square Feet Electronic Gaming Devices: 1,599

Table Games: 62

Buffet, (4) Specialty Restaurants

Meeting Space, Ballroom

294-Room Hotel Parking Garage

Total Capital Investment in Property since Company

Purchase: \$291,141,213

Total Capital Investment in Property for

Fiscal Year: \$20,116,287

Total Employee Compensation: \$30,925,540 Real Estate/Personal Property Tax: \$7,913,691

State Sales Tax: \$901,087

State Withholding Tax on Jackpots: \$1,255,768

Federal Withholding Tax on Jackpots: \$1,032,809

Charitable Donations: \$68,991 Total Employment: 896 Minority Employment: 571 Female Employment: 418 City of St. Louis

Sources of Gaming Revenue:

Local Portion of AGR Tax - 2.1%: Allocated to support police patrols, fire marine unit supplies and conduct public safety related capital improvements on the riverfront.

Local Portion of Admission Fee - \$1.00: Allocated primarily to the City's Capital Fund. These funds are budgeted each year for items such as arterial street paving, bridge repair, rolling stock replacement, public building improvements, development efforts, etc.

	FY14		FY15		FY16		FY17		FY18b
Public Safety									
Police Patrols	\$ 3,200,000	\$	2,800,000	\$	2,800,000	\$	2,700,000	\$	3,000,000
Fire Department Marine Unit Supplies	\$ 8,175	\$	24,999	\$	19,716	\$	3,053	\$	25,000
Subtotal	\$ 3,208,175	\$	2,824,999	\$	2,819,716	\$	2,703,053	\$	3,025,000
Capital Improvements									
Capital Fund Contribution	\$ 4,800,000	\$	2,500,000	\$	4,390,000	\$	4,400,000	\$	3,300,000
Subtotal	\$ 4,800,000	\$	2,500,000	\$	4,390,000	\$	4,400,000	\$	3,300,000
Total	\$ 8,008,175	\$	5,324,999	\$	7,209,716	\$	7,103,053	\$	6,325,000

Note: FY14 fiscal year end revenues were at \$7.6M or \$1.4M under the budgeted amount. The FY15 budget of \$5.3M was allocated to accommodate prior year shortfalls with FY16b resuming full year allocation of estimated gaming revenues.

Source: City of St. Louis



South Broadway Improvement Project



River City Casino

General Manager: Chris Plant 777 River City Casino Blvd. St. Louis, MO 63125 (314) 388-7502

Date Licensed: March 1, 2010 Gaming Space: 90,000 Square Feet Electronic Gaming Devices: 1,919

Table Games: 52

Buffet, (5) Specialty Restaurants

200-Room Hotel Parking Garage Meeting Space

Total Capital Investment in Property since Company

Purchase: \$481,641,365 Total Capital Investment in Property for Fiscal Year: \$6,410,979

Total Employee Compensation: \$37,078,096 Real Estate/Personal Property Tax: \$9,576,244

State Sales Tax: \$1,795,399

State Withholding Tax on Jackpots: \$2,485,644 Federal Withholding Tax on Jackpots: \$2,902,456

City Lease Payments: \$5,602,726 Charitable Donations: \$73,642 Total Employment: 1,052 Minority Employment: 536 Female Employment: 471

St. Louis County

Revenues:

5.722.496 Admission Tax Gaming Tax 4,779,176 Total 10,501,672

Expenditures:

Police Crime Laboratory / 911 Call Center (reflects debt service expenditures made between 7/1/16

and 6/30/17)

832,411 The County leveraged casino revenues to issue \$11.6 million in bonds in 2010 for the purpose of constructing a new police crime laboratory and equipping the County's 911 call center. The new lab provides adequate work space and allows employees to process evidence more efficiently. Casino revenues also helped to fund additional employees which will improve case turnaround time. The crime laboratory will help the Police Department with future accreditation and will help provide the St. Louis region with high quality, state of the art investigation services to help us prevent as well as react to crime in our community.

Business Incubator Center (reflects debt service expenditures made between 7/1/16 and 6/30/17)

564.160

The County leveraged casino revenues to issue \$7.1 million in bonds in 2010 for the purpose of renovating and improving existing business incubator facilities and acquiring and renovating new business incubator facilities. These facilities provide affordable office and warehouse space and support services to new and growing businesses in a variety of disciplines including information technology, research, transportation and distribution, and professional services.

\$500,000

General public safety costs 3,946,765 General government costs 5,158,336 10,501,672

SOURCE: St. Louis County

St. Louis County Port Authority Community Reinvestment Fund

(Lease revenue committed 7/1/16 through 6/30/17)

Grants Awarded	\$896,750
Representative Projects:	
Great Streets Natural Bridge CDC (16-PORT-44)	\$206,000
Legal Services of Eastern Missouri (16-PORT-54)	\$100,000
Lemay Child & Family Center (16-PORT-43)	\$11,000
Lemay Development Corporation (16-PORT-56)	\$60,000
Lemay Housing Partnership (16-PORT-38)	\$50,000
Lemay Housing Partnership (16-PORT-55)	\$140,000
Lemay Housing Partnership (16-PORT-60 & 17-PORT-21)	\$299,750
Youth Academy of Law and Life Skills (17-PORT-12)	\$30,000

Improvements Accomplished from Local Gaming Revenues

2017 Flood Recovery- Loan Fund (17-PORT-25)

TOTAL FUNDS COMMITTED \$1,396,750

SOURCE: St. Louis County

Mark Twain Casino

General Manager: Gerry Smriga 104 Pierce Street LaGrange, Missouri 63448 (573) 655-4770 Date Licensed: February 1, 2005 Gaming Space: 18,000 Square Feet Electronic Gaming Devices: 437 Table Games: 12 (2) Specialty Restaurants RV Park Banquet Room Total Capital Investment in Property since Company Purchase: \$30,799,822 Total Capital Investment in Property for Fiscal Year: \$2,061,784 Total Employee Compensation: \$5,638,756 Real Estate/Personal Property Tax: \$215,766 State Sales Tax: \$82,787 State Withholding Tax on Jackpots: \$240,591 Federal Withholding Tax on Jackpots: \$463,716 Charitable Donations: \$12,918 Total Employment: 200 Minority Employment: 18 Female Employment: 110



18-foot trailer

City of LaGrange

Department	2016/2017 Actual			
Parks/Recreation				
Warning Siren at Ball Park	\$	25,000.00		
Walling Silen at Ball Falk	φ	25,000.00		
Streets				
Road Maintenance/Street Safety	\$	80,000.00		
Sidewalks	\$	15,000.00		
Skid Steer/Trailer	\$	64,000.00		
Water				
New Water Lines	\$	35,000.00		
Water Main Extension	\$	187,431.00		
Wastewater				
Sewer Lining Project	\$	163,277.00		
Equipment	\$	5,000.00		
Public Safety - Police & Fire				
Police Equipment/New Shotguns	\$	15,000.00		
Fire Equipment/SCBA Tanks	\$	30,000.00		
Total	\$	619,708.00		

SOURCE: City of LaGrange

John Deere 323 E Skid Loader



Improvements
Accomplished from
Local Gaming
Revenues



Scott Carbon Wrapped 4500 psi Cylinder Air Tanks

St. Jo Frontier Casino

General Manager: James Simms
777 Winners Circle
St. Joseph, Missouri 64505
(816) 279-5514

Date Licensed: February 1, 2005

Gaming Space: 18,000 Square Feet Electronic Gaming Devices: 452

Table Games: 11

Buffet, (1) Specialty Restaurant

Meeting Space

Total Capital Investment in Property since Company

Purchase: \$44,194,513

Total Capital Investment in Property for

Fiscal Year: \$1,058,323

Total Employee Compensation: \$6,879,233
Real Estate/Personal Property Tax: \$211,185

State Sales Tax: \$164,326

State Withholding Tax on Jackpots: \$221,224 Federal Withholding Tax on Jackpots: \$531,325

Charitable Donations: \$36,775
Total Employment: 202
Minority Employment: 26

Female Employment: 109

City of St. Joseph

CATEGORY	Actual FY2015/16	Projected FY2016/17		
City Sponsored Festivals / Celebrations	\$ 72,195	\$	73,195	
Downtown Development & Revitalization				
Downtown Partnership Contract	26,000		26,000	
Prof Services-City initiated Downtown TIF proj.	1,208		5,000	
Allied Arts Contribution	30,000		30,000	
Infrastructure				
Monument Signage for Dog Park and field	7,000		2,000	
Projects for Better Historic Preservation &				
Property Maintenance Activity	153,077		235,000	
Economic Development				
Professional Services - Outside Legal Issues	102,403		150,000	
C of C - Economic Development Contract	185,000		189,000	
C of C - Marketing & Economic Development Project	15,000		15,000	
Community Alliance Partnership	19,100		20,000	
Innovation Stockyards	25,000		25,000	
MO-KAN	25,000		25,000	
Equipment				
Parking Enforcement vehicles	15,619		0	
Security Gate Civic Arena	4,800		0	
Upgrade Terminals for CC chips	9,300		0	
Other				
Public Awareness/Education	39,964		50,000	
City's Rosecrans Airport-Operations Support	75,000		60,000	
City's Parking Maintenance-Operations Support	6.500		6,500	
City's Nature Center-Operations Support	50,000		50,000	
Camp Geiger	15,000		15,000	
H.E.A.L.T.H. Coalition	10,000		0	
MoDOT lease agreement riverfont park	,		1,600	
State Legislative Lobbyist	9,900		8,560	
Total Expenditures	\$ 897,066	\$	986,855	

SOURCE: City of St. Joseph



Support for special Nature Center programs, such as the Animal Safari

Improvements
Accomplished from
Local Gaming
Revenues

Buchanan County

	2015	2016	
	ACTUAL	ACTUAL	2017
	EXPENDITURES	EXPENDITURES	BUDGET
APPROPRIATIONS:			
Health and Welfare			
Social Welfare Board	\$ 290,996.29	\$ 288,591.96	\$ 291,000.00
Health Department	70,262.76	71,452.27	73,000.00
Public Services			
Extension Council	99,549.96	99,549.96	95,000.00
Soil & Water Conserv.	5,000.00	0.00	5,000.00
General Accounts			
Public Defender Lease	42,500.20	3,300.00	0.00
Tower Expenses	276,015.98	277,445.76	320,000.00
Professional Services	69,560.00	118,490.39	127,000.00
Community Support	81,396.77	149,644.00	0.00
Reserve	0.00	 34.59	 149,396.20
TOTAL	\$ 935,281.96	\$ 1,008,508.93	\$ 1,060,396.20

SOURCE: Buchanan County

Fiscal Year 2017 Project Summary

Female Salaried Employees	72	35	8	99	19	33	71	44	36	7	71	99	17	545
Female Employment	733	383	109	488	121	178	481	538	248	110	418	471	198	4,476
Minority Salaried Positions	42	15	2	18	8	11	35	23	7	0	73	42	3	285
Minority Employees	637	330	26	398	72	184	446	549	81	18	571	536	97	3,945
City Lease Payments	- \$	\$ 4,333,164		\$ 3,039,737		\$ 3,054,062	\$ 157,095	- \$		- \$	· «>	\$ 5,602,726	- \$	\$ 16,186,784
Charitable Donations	\$ 77,446	\$ 97,664	\$ 36,775	\$ 189,132	\$ 11,168	\$ 1,080	\$ 42,458	\$ 220,931	\$ 26,000	\$ 12,918	\$ 68,991	\$ 73,642	\$ 257,563	\$ 1,115,768 \$ 16,186,784
State Sales Tax	\$ 3,312,626	\$ 1,108,731	\$ 164,326	\$ 1,604,723	\$ 129,122	\$ 372,703	\$ 2,622,473	\$ 1,724,335	\$ 342,000	\$ 82,787	\$ 901,087	\$ 1,795,399	\$ 411,891	\$ 14,572,203
Real Estate Property Tax	\$ 7,264,756	\$ 2,794,511	\$ 211,185	\$ 3,020,041	\$ 340,540	\$ 390,200	\$ 4,793,593	\$ 11,465,608	\$ 583,000	\$ 215,766	\$ 7,913,691	\$ 9,576,244	\$ 1,118,084	\$ 49,687,219
Total Employee Compensation	\$ 53,991,297	\$ 31,884,001	\$ 6,879,233	\$ 35,650,552	\$ 7,359,752	\$ 16,872,491	\$ 35,806,345	\$ 41,196,160	\$ 12,908,000	\$ 5,638,756	\$ 30,925,540	\$ 37,078,096	\$ 13,177,212	\$ 329,367,435
GAMING TAX PERCENTAGE OF STATE TOTAL	15.20%	9.05%	2.33%	9.87%	2.15%	4.36%	11.30%	13.91%	4.74%	1.99%	8.18%	13.08%	3.83%	100%
ADMISSION FEES PERCENTAGE OF STATE TOTAL	14.07%	8.16%	2.49%	8.73%	2.10%	5.21%	11.87%	13.60%	4.33%	1.99%	9.21%	13.80%	4.43%	100%
GAMING SPACE (SQ FT)	130,000	62,000	18,000	63,300	21,400	45,300	140,000	120,000	28,000	18,000	75,000	000'06	38,600	849,600
SLOT	2,422	1,518	452	1,309	512	972	2,131	1,999	894	437	1,599	1,919	867	17,031
TABLE	72	39	11	63	6	17	72	83	21	12	62	52	26	539
EMPLOYEES	1,566	9//	202	1,015	232	898	1,090	1,140	457	200	896	1,052	424	9,413
ESTIMATED CAPITAL INVESTMENT*	\$ 836,657,121	\$ 81,013,565	\$ 44,194,513	\$ 445,675,148	\$ 61,060,781	15,743,312 \$ 106,161,762	\$ 467,071,914	\$ 94,105,850	\$ 124,868,000	\$ 30,799,822	\$ 291,141,213	47,226,625 \$ 481,641,365	\$ 134,072,704	\$ 3,198,463,758
SAMING TAX (b)	\$ 54,873,550	\$ 32,672,606	\$ 8,423,652	\$ 35,613,841	\$ 7,755,373		\$ 40,804,985	\$ 50,202,928 \$	\$ 17,118,793	\$ 7,195,825 \$	\$ 29,515,271	\$ 47,226,625	\$ 13,833,634	\$ 360,980,395
ADJUSTED GAMING TAX (b)	261,302,618	155,583,838	40,112,628	169,589,719	36,930,347	74,968,154	194,309,453	239,061,563	81,518,064	34,265,836	140,548,908	224,888,689	65,874,446	81,784,110 \$ 1,718,954,261 \$ 360,980,395 \$ 3,198,463,758
ADMISSIONS ADMISSION FEES (a) GI	\$ 11,508,534 \$	\$ 6,670,474 \$	\$ 2,032,392	\$ 7,139,812 \$	\$ 1,719,402 \$	\$ 4,264,744 \$	\$ 9,705,738	\$ 11,123,744 \$	\$ 3,545,304 \$	\$ 1,631,300 \$	\$ 7,533,970	\$ 11,284,964 \$	\$ 3,623,732	\$ 81,784,110 \$
ADMISSIONS	5,754,267	3,335,237	1,016,196	906'695'8	102'658	2,132,372	4,852,869	5,561,872	1,772,652	815,650	3,766,985	5,642,482	1,811,866	40,892,055
LOCATION OPENING DATE	27-May-94	22-Jun-94	24-Jun-94	22-Sep-94	27-Apr-95	18-Oct-96	16-Jan-97	11-Mar-97	06-Dec-01	25-Jul-01	19-Dec-07	01-Mar-10	30-0ct-12	
CASINO / LOCATION	Ameristar Casino St. Charles	Argosy Riverside Casino	St. Jo Frontier Casino	Harrah's North Kansas City	Lady Luck - Caruthersville	Isle of Capri Kansas City	Ameristar Casino Kansas City	Hollywood Maryland Heights	Isle of Capri Boonville	Mark Twain Casino	Lumiere Place	River City Casino	Isle of Capri - Cape Girardeau	GRAND TOTALS

* Figures reflect the current property investments since company purchase as reported to MGC (a) 50% of Admission Fees go to the State, with the remaining 50% to the Local Home Dock. (b) 90% of Gaming Taxes go to the State, with the remaining 10% to the Local Home Dock. The figures published in this report are subject to adjustment.