Missouri Gaming Commission





The Missouri Gaming Commission will regulate charitable and commercial gaming in a manner which promotes a positive impact on the State and ensures the integrity of the industry.

MGC Mission Statement

Visit Us At: http://www.mgc.dps.mo.gov http://www.showmegaming.com




Table of Contents

Message from the Chairman	4
Message from the Executive Director	5
Commissioners	6
Organizational Chart	
Gaming Taxes & Admissions	
Money to Worthy Causes	12
Report on Competitiveness	14
Economic Impact	15
Charitable Gaming	
Missouri State Highway Patrol	
Disassociated Persons Program	
List of Excluded Persons	
Licensing	20
Fund Balance Report	21
FY 2011 Operation Results	
Ameristar Casino Kansas City	
City of Kansas City	23
Ameristar Casino St. Charles	24
City of St. Charles	25
Argosy Riverside Casino	
City of Riverside	27
Harrah's Maryland Heights	
City of Maryland Heights	
Harrah's North Kansas City	
City of North Kansas City	
Isle of Capri – Boonville	
City of Boonville	
Isle of Capri – Kansas City	
City of Kansas City	35
Lady Luck of Caruthersville	
City of Caruthersville	
Lumière Place	
City of St. Louis	
River City Casino	
St. Louis County	
Terrible's Mark Twain Casino	
City of LaGrange	
Terrible's St. Jo Frontier Casino	
City of St. Joseph	
Buchanan County	
Fiscal Year 2011 Project Summary	



Message from the Chairman



One of the duties of the Missouri Gaming Commission is to compile an annual report which encompasses an account of the commission's activities over the past fiscal year. This report, which is mandated by law, includes a summary of the status of each licensed gaming facility; a report of gaming tax and admission fee collections; an analysis of the gaming markets in Missouri and a comprehensive look at each individual riverboat gaming facility. The annual report also features the impact of gaming taxes on employees, home dock communities, patrons and state revenues. I am sure you'll find this to be a significant source of information on all aspects of riverboat gaming in Missouri, and am pleased to present this report on FY2011.

The Missouri Gaming Commission embarked on uncharted territory in the past fiscal year. This commission was the first to ever issue a last available casino license. Proposition A, which passed in 2008, capped the number of riverboat gaming casinos at 13. The closure of the President, St. Louis in July of 2010 made a license available.

The first step was a meeting with all interested parties. Then a timeline was developed. MGC enlisted the help of the Missouri Department of Economic Development staff who formulated a comprehensive statewide market analysis. We knew by Constitutional law the riverboat gaming casino must be located on the Missouri or Mississippi river. What we did not anticipate was the level of interest from a wide variety of locations. In the end, there were three viable candidates: Casino Celebration and the City of St.Louis, Paragon Gaming and the City of Sugar Creek, and Isle of Capri and the City of Cape Girardeau. Our process was transparent. We conducted monthly meetings, community forums in the cities where a license was being sought, and public hearings in Jefferson City, which gave the companies chosen by the cities, a chance to show us how the 13th license would benefit the State.

On December 1, 2010, Isle of Capri Cape Girardeau, LLC, was selected as the candidate for priority investigation. The license will be awarded after all requirements of the Riverboat Gambling Act and regulations have been met and when the doors open to the public. The \$125 million facility is scheduled to open at the end of 2012.

After the nine-month search process concluded, the commission was then ready to focus on fine tuning programs recently implemented. The Commission took an active interest in, the promotion of, and the current review of our minority and women business (MBE/WBE) program. It was time to refine our direction, apply certain exclusions, and hire a full-time MBE/WBE compliance auditor. We are working on improving our MBE/WBE program, and monitoring the MBE/WBE efforts of the 7th largest industry in the state.

I'm proud of the work of the Missouri Gaming Commission. We are a diverse group, representing a wide variety of interests, and at the same time, regulating Missouri's riverboat gaming casinos with the State's best interests in mind.



Message from the Executive Director



In Fiscal Year 2011, as with each year, the main focus of the Missouri Gaming Commission was steady regulation. We meted out discipline for those who violated the rules and regulations, and conducted licensing investigations which ensured those who chose to operate a riverboat gaming casino, or a supplier company, were in compliance with the laws of Missouri. The Missouri State Highway Patrol (MSHP) played a vital role in our regulation by providing enforcement on the State's riverboat gaming casinos, and by assigning personnel to conduct background investigations. We are grateful for their assistance. It is also important to note, riverboat casinos and gaming suppliers fund these MSHP positions.

The Missouri Gaming Commission faced certain challenges over the past fiscal year. Selecting a candidate for the 13th riverboat gaming casino license took up a majority of our time. Commissioners and staff are to be commended for their hard work. Every Commissioner was in attendance at each scheduled

meeting, community forum and public hearing. There was no doubting the significance of this action.

Other challenges during FY 2011 included flooding which affected gaming operations at Lady Luck, Caruthersville, and Terrible's Mark Twain, LaGrange. MGC Enforcement Division staff reworked rules to accommodate new aspects of gaming for the removal of the \$500 dollar loss limit and changing technology, including downloadable credits on electronic gaming devices, and the security of casinos' critical IT systems. Staff was also at the ready during the legislative session to respond to requests by lawmakers and to monitor possible action. I believe staff faced these issues with competence and dedication.

Another critical aspect of our operation is monitoring tax collection. In FY 2011, MGC oversaw collections of \$341,416,127 in tax receipts for education. We also monitored the collection of the two-dollar admission fee of which half garnered \$54,279,049 dollars for the State. See page 12 of this report for a list of those who benefit from this fee.

As we move into FY 2012 staff will be focused on accountability, responsibility and oversight as we monitor all phases of construction at Isle of Capri Cape Girardeau, LLC. Our purview will begin with the first shovelfull of dirt to the day the doors are open to the public. Our regulatory duty includes all steps in this progression.

Also on our to-do list for FY 2012 will be programs to increase our efficiency through automation, and restructuring. We are reviewing all individual programs IT has developed to look for ways to implement them in other areas, trim the excess and make our work efficient. It's time to reorganize and simplify, all the while continuing our day-to-day work of regulating an important industry in the State. We have goals in sight, and MGC will remain vigilant for the people of Missouri.



Commissioners

James L. Mathewson, Chairman



Jim Mathewson (Sedalia) was born and raised in Warsaw, Missouri. A veteran of the U.S. Army, he was first elected to serve in the Missouri House of Representatives in 1974, and was re-elected to the House twice. In 1980 he was elected as a State Senator and served for twenty-four years. He served eight years as President Pro Tem of the Senate. Jim Mathewson has received many honors including the "Friends of Education Award" from the Missouri School Boards Association. He is the past owner of National Valuation Services in Sedalia, Springfield and Independence, and the past president of Mathewson Broadcasting. He is active in the community and an avid sportsman.

Noel J. Shull



Noel J. Shull (Kansas City) has extensive experience in the financial services industry, primarily in the commercial lending area. He has served Missouri Bankers Association as Chairman of Governmental Affairs Committee. The U.S. Small Business Administration National Advisory Council Chairman appointed him Chairman of the Access to Capital Committee in 1988 and 1996. He has served on the board of directors for several banking institutions. He received an undergraduate degree from UMC in finance and real estate and a graduate degree in banking from Southwestern Graduate School of Banking at Southern Methodist University in Dallas, Texas. Shull is a past recipient of the U.S. Small Business Administration Regional Financial Services Advocate of the year award and the Kansas City University of Missouri-Columbia Business Alumni Chapter, 2004 Alumni of the Year award.

Suzanne Bocell Bradley



Suzanne Bocell Bradley (St. Joseph) is an attorney with Polsinelli Shughart, P.C. Mrs. Bradley holds a bachelor's degree in education from the University of Kansas and a Juris Doctorate from the University of Missouri-Kansas City. Her experience includes a diversified general practice with an emphasis in wills and trusts, real estate and family matters. She has practiced law in Missouri since 1976 and served as a Substitute Municipal Judge for over 20 years. Mrs. Bradley is a member of the Missouri Bar Board of Governors and a number of civic organizations.



Darryl T. Jones



Darryl T. Jones (St. Louis) was formerly employed by Southwestern Bell Telephone Company for 15 years as a planning and design engineer and later as a financial analyst. Mr. Jones formed his own foodservice management company known as TRI-TEC, Inc. Over the past 10 years he has strategically formed joint-venture partnerships with some of the giants of the foodservice industry including Levy Restaurants in operating the foodservice at America's Center, HMSHost in operating the foodservice for Lambert International Airport, and Aramark in operating foodservice at St. Louis Correctional facilities. He serves as Trustee with Fontbonne University and is on the Board of Directors of St. John's Mercy Foundation. Jones also serves on the Board of Directors of Our Little Haven and on the Advisory Committee of Missouri Jesuit Provincial Investment Committee.

Dr. Barrett Hatches



Dr. Barrett Hatches (Kansas City) is the owner of Hatches Consulting, LLC, and the president and principal owner of BHMM Energy Services. Dr. Hatches is a 1977 graduate of Jackson State University, a 1995 graduate of Webster University with a Masters of Arts in Management and a 2009 graduate of Jackson State University with a Ph.D. in Urban Leadership and Higher Education. Dr. Hatches serves as Chairman of the Board for the Full Employment Council. In addition, he serves on the boards of the Urban League of Greater Kansas City, Kansas City Hospice, and the Missouri Primary Care Association.

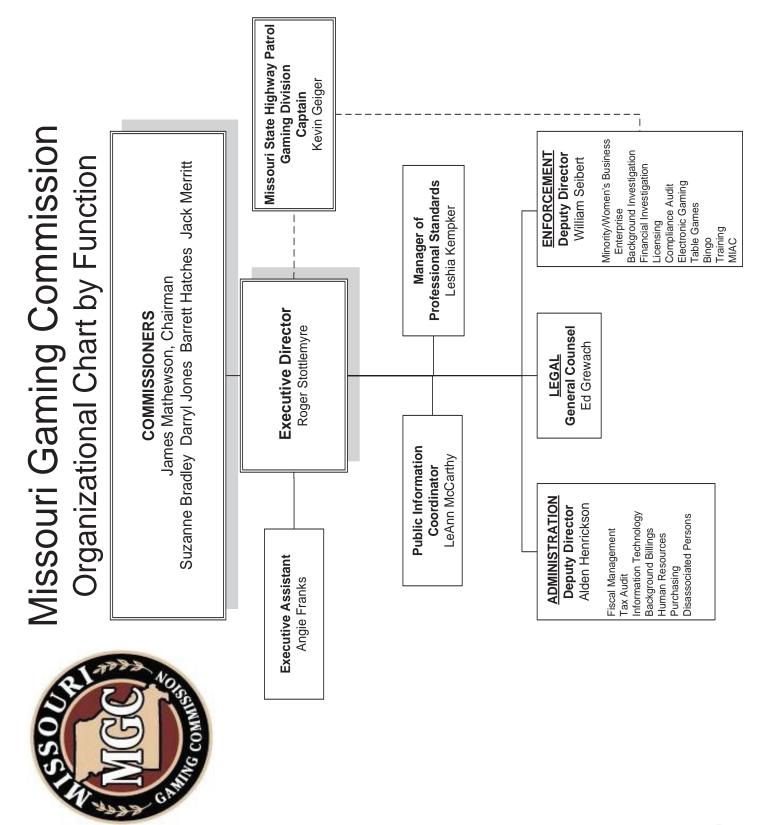
Jack Merritt



Jack Merritt (Republic) is former Greene County Sheriff. During his two terms as sheriff, he obtained grants to fund mobile data terminals in all patrol vehicles, and grants to enhance DWI enforcement in Greene County. Jack Merritt is a former member of the Missouri State Highway Patrol, achieving the rank of Captain and retiring after 27 years. He has also been employed by the Missouri Attorney General's Office as a Consumer Fraud Investigator. Jack Merritt has served on boards for the United Way, the Victim's Center, Family Violence Center, and the Child Advocacy Center.

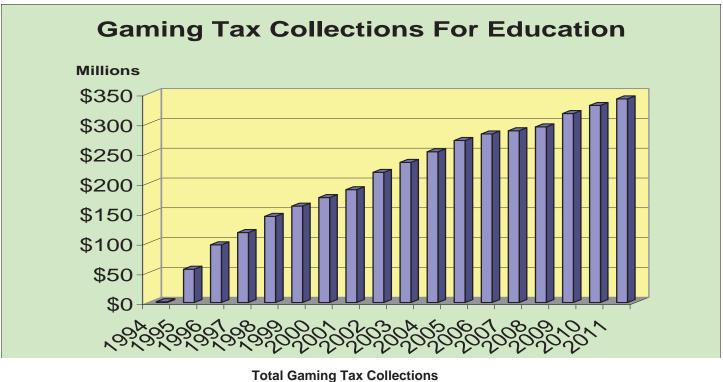


Organizational Chart

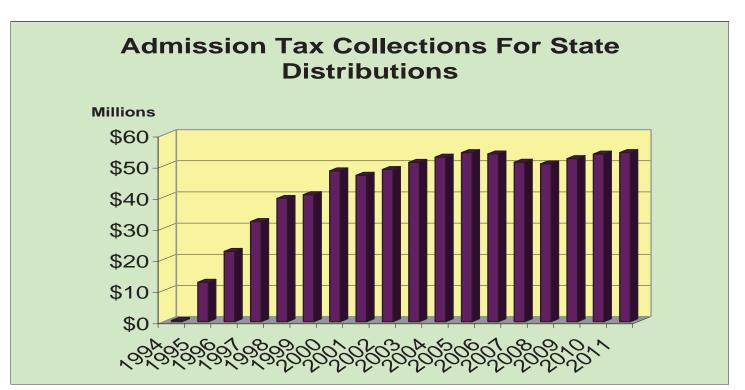




Gaming Taxes & Admissions

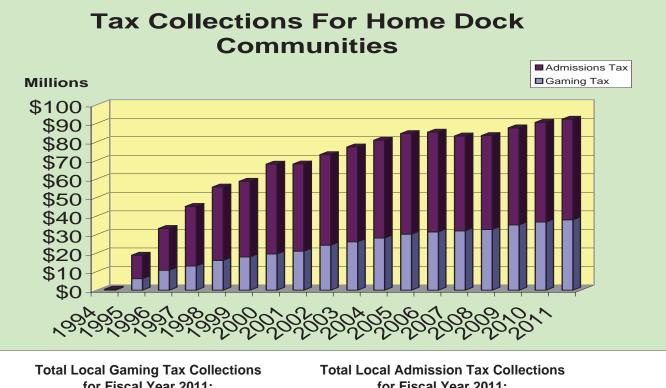


Total Gaming Tax Collections to Missouri Schools for Fiscal Year 2011: \$341,416,127



Total State Admission Tax Collections for Fiscal Year 2011: \$54,279,049





for Fiscal Year 2011: \$37,935,125

for Fiscal Year 2011: \$54,279,049

Grand Total of Local Gaming Revenues for Fiscal Year 2011: \$92,214,174



Money to Worthy Causes



	Missouri Gaming Commission							
	Summary of Fund Transfers from Gaming Commission Fund							
	Veterans		Mo College	Early Childhood				
	Commission Capital		Guarantee / Access	Development,				
Fiscal Year of	Improvement Trust	Missouri National	Missouri Financial	Education and Care	Compulsive			
Transfer	Fund	Guard Trust Fund	Assistance Fund	Fund	Gamblers Fund	Totals		
FY 1994/1995	\$8,408,536.13					\$8,408,536.13		
FY 1996	\$23,487,182.59					\$23,487,182.59		
FY 1997	\$30,388,830.54					\$30,388,830.54		
FY 1998	\$35,905,493.46					\$35,905,493.46		
FY 1999	\$3,000,000.00	\$3,000,000.00	\$4,500,000.00	\$30,237,763.51		\$40,737,763.51		
FY 2000	\$3,000,000.00	\$3,000,000.00	\$4,500,000.00	\$34,217,803.75		\$44,717,803.75		
FY 2001	\$3,000,000.00	\$3,000,000.00	\$4,500,000.00	\$30,691,290.20	\$46,612.00	\$41,237,902.20		
FY 2002	\$3,000,000.00	\$3,000,000.00	\$4,500,000.00	\$31,266,433.92	\$398,074.00	\$42,164,507.92		
FY 2003	\$3,000,000.00	\$3,000,000.00	\$4,500,000.00	\$33,947,613.45	\$489,850.00	\$44,937,463.45		
FY 2004	\$6,000,000.00	\$4,000,000.00	\$5,000,000.00	\$30,320,589.96	\$489,850.00	\$45,810,439.96		
FY 2005	\$6,000,000.00	\$4,000,000.00	\$5,000,000.00	\$30,969,773.54	\$489,850.00	\$46,459,623.54		
FY 2006	\$6,000,000.00	\$4,000,000.00	\$5,000,000.00	\$31,449,559.64	\$143,668.48	\$46,593,228.12		
FY 2007	\$6,000,000.00	\$4,000,000.00	\$5,000,000.00	\$27,513,142.50	\$296,081.66	\$42,809,224.16		
FY 2008	\$6,000,000.00	\$4,000,000.00	\$5,000,000.00	\$26,158,125.21	\$504,438.31	\$41,662,563.52		
FY 2009	\$6,000,000.00	\$4,000,000.00	\$5,000,000.00	\$30,146,510.30	\$522,323.49	\$45,668,833.79		
FY 2010	\$6,000,000.00	\$4,000,000.00	\$5,000,000.00	\$30,187,344.07	\$449,829.88	\$45,637,173.95		
FY 2011	\$6,600,000.00	\$4,000,000.00	\$5,000,000.00	\$30,602,202.47	\$297,683.81	\$46,499,886.28		
Totals	\$161,790,042.72	\$47,000,000.00	\$62,500,000.00	\$397,708,152.52	\$4,128,261.63	\$673,126,456.87		



Total State Tax Revenue Collected Since Inception:

Proceeds for Education

\$3,773,734,676.56

Total Home Dock Casino Tax Revenue Collected Since Inception:					
Home Dock Community	Tax Revenue <u>Since Inception</u>				
City of Boonville	\$39,505,126.70				
City of Caruthersville	\$22,207,105.14				
Kansas City	\$268,655,654.04				
North Kansas City	\$167,514,294.89				
City of LaGrange	\$17,864,655.49				
City of Maryland Heights	\$208,384,703.65				
City of Riverside	\$115,588,318.54				
St. Charles	\$198,689,632.47				
St. Louis City	\$106,574,537.10				
St. Louis County	\$13,668,765.02				
City of St. Joseph/Buchanan County	\$27,321,458.90				
Total Local Gaming/Admission Tax	\$1,185,974,251.94				



Report on Competitiveness

MISSOURI COMPETITIVENESS

Commercial Gaming — 12 casinos 21% tax on gross gaming revenue (90%/10% split — State/home dock community respectively) \$2 per patron admission fee, per excursion, split between home dock community and the state Net Effective Tax Rate Commercial Casinos — 27.18% Missouri ranked #6 in total state tax gaming revenues (reflecting a 3.6 increase over the prior calendar year) Missouri ranked #7 in consumer spending on commercial casino gaming with \$1.79 billion AGR for Calendar Year 2010 (reflecting a 3.5 increase over the prior calendar year) St. Louis, Mo./Illinois is listed as #6 in the top 20 U.S. Casino Markets Calendar Year 2010, with \$1.086 billion AGR Kansas City, Mo is listed as # 12 in the top U.S. Casino Markets Calendar Year 2010, with \$753.44 million AGR (Includes St. Joseph) Source: American Gaming Association State of the States 2011

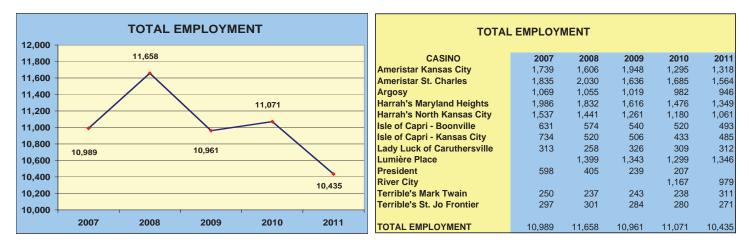
COMPETITIVE TAX RATES AND FACILITIES	
Commercial Gaming Graduated tax rate from 15% to 50% of gross gaming revenue, \$2 to \$3 admissions tax Net Effective Tax Rate Consumer spending on Commercial Casino Gaming Calendar Year 2010	9 Casinos 33.92% \$1.374 billion
Commercial Gaming Graduated tax rate from 15% to 40% of gross gaming revenue; \$3 per patron admissions tax At racinos the gradutated slot tax is from 25% to 35% of gross gaming revenue Net Effective Tax Rate Consumer Spending on Commercial Casino Gaming Calendar Year 2010 *(11 riverboat or land-based, 2 racetracks)	13 Casinos* 31.31% \$2.794 billion
Commercial Gaming Graduated tax rate with a maximum of up to 22% on gross gaming revenue at riverboats and land- based casinos and up to 24% at racetracks with slots and table games Net Effective Tax Rate Consumer Spending on Commercial Casino Gaming Calendar Year 2010 Native American Gaming *(14 riverboat or land-based, 3 racetracks)	17 Casinos* 22.33% \$1.37 billion 1-Class II
Commercial Gaming 22% state tax; 3% local government tax; 2% tax to fund problem gambling treatment Net Effective Tax Rate Consumer spending on Commercial Casino Gaming Calendar Year 2010 Native American Gaming	1 Casino 25.08% \$37.79 million 5-Class II and III
Commercial Gaming Graduated tax of 8% on gaming revenues; up to 4% additional tax on gaming revenues may be imposed by local governments Net Effective Tax Rate Consumer Spending on Commercial Casino Gaming Calendar Year 2010 Native American Gaming	30 Casinos 11.94% \$2.390 billion 3-Class II
Racetrack Casinos (Graduated state tax from 10-30% on gross gaming revenue; 9% tax to state racing commission, varying payments to horsemen, breeders and purses depending on track gaming revenues) Consumer Spending on Commercial Casino Gaming Calendar Year 2010	2 Racinos-Class III \$99.88 million
	Commercial Gaming Graduated tax rate from 15% to 50% of gross gaming revenue, \$2 to \$3 admissions tax Net Effective Tax Rate Consumer spending on Commercial Casino Gaming Calendar Year 2010 Commercial Gaming Graduated tax rate from 15% to 40% of gross gaming revenue; \$3 per patron admissions tax At racinos the gradutated slot tax is from 25% to 35% of gross gaming revenue Net Effective Tax Rate Consumer Spending on Commercial Casino Gaming Calendar Year 2010 *(11 riverboat or land-based, 2 racetracks) Commercial Gaming Graduated tax rate with a maximum of up to 22% on gross gaming revenue at riverboats and land- based casinos and up to 24% at racetracks with slots and table games Net Effective Tax Rate Consumer Spending on Commercial Casino Gaming Calendar Year 2010 Native American Gaming *(14 riverboat or land-based, 3 racetracks) Commercial Gaming 22% state tax; 3% local government tax; 2% tax to fund problem gambling treatment Net Effective Tax Rate Consumer spending on Commercial Casino Gaming Calendar Year 2010 Native American Gaming Graduated tax of 8% on gaming revenues; up to 4% additional tax on gaming revenues may be imposed by local governments Net Effective Tax Rate Consumer Spending on Commercial Casino Gaming Calendar Year 2010 Native American Gaming Racetrack Casinos (Graduated state tax from 10-30% on gross gaming revenue; 9% tax to state racing commission, varying payments to horsemen, breeders and purses depending on track



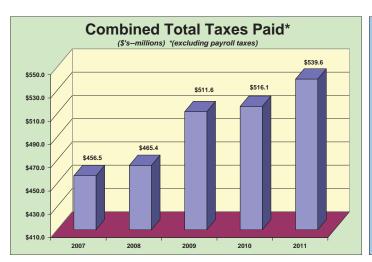
Economic Impact

In FY 2011, Missouri casinos:

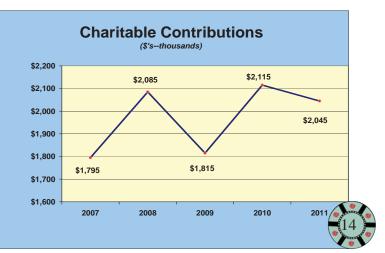
- Employed 10,435 people
- Paid Wages of \$343.5 million
- Contributed \$379 million in direct gaming taxes to state and local home-dock governments
- Contributed **\$108 million** in total state admission fees to special state funds and home-dock governments
- Earned **\$1.8 billion** in gross gaming revenue
- Paid total real estate and sales taxes of \$51.7 million, for a combined total of gaming and other taxes of \$539.6 million
- > Invested a total of \$3.5 billion in capital investments since 1998







TOTAL EMPLOYEE COMPENSATION (\$'smillions)									
CASINO		2007		2008		2009		2010	2011
Ameristar Kansas City	\$	57.4	\$	56.1	\$	50.3	\$	43.4	\$ 42.2
Ameristar St. Charles	\$	57.8	\$	62.1	\$	57.9	\$	52.9	\$ 51.0
Argosy	\$	33.1	\$	36.4	\$	37.0	\$	37.9	\$ 36.6
Harrah's Maryland Heights	\$	61.4	\$	60.5	\$	52.5	\$	50.2	\$ 47.6
Harrah's North Kansas City	\$	49.2	\$	49.2	\$	44.1	\$	41.1	\$ 38.4
Isle of Capri - Boonville	\$	17.3	\$	16.8	\$	14.9	\$	14.9	\$ 13.9
Isle of Capri - Kansas City	\$	19.5	\$	19.8	\$	19.5	\$	17.0	\$ 18.9
Lady Luck of Caruthersville	\$	8.0	\$	8.5	\$	8.9	\$	9.5	\$ 8.9
Lumière Place			\$	22.2	\$	36.3	\$	41.0	\$ 40.6
President	\$	17.0	\$	15.0	\$	10.8	\$	8.3	
River City							\$	12.3	\$ 31.6
Terrible's Mark Twain	\$	5.8	\$	5.8	\$	6.5	\$	5.7	\$ 5.5
Terrible's St. Jo Frontier	\$	7.7	\$	7.9	\$	8.1	\$	7.5	\$ 8.3
TOTAL EMPLOYEE COMPENSATION	\$	334.2	\$	360.3	\$	346.8	\$	341.7	\$ 343.5



Charitable Gaming

Charitable gaming includes licensed bingo and other associated games such as pull-tabs, merchandise coin boards, and other "free" no charge promotional events. Bingo was legalized in 1980 and came under the Missouri Gaming Commission on July 1, 1994. The operation of bingo and the other associated games is restricted to qualified licensed, religious, charitable, fraternal, veteran, and service organizations. The Charitable Games Division also licenses hall providers, suppliers and manufacturers of bingo products.

All proceeds over and above the actual cost of conducting a bingo game must be used for lawful, charitable, religious or philanthropic purposes of the organization, and no part of the net earnings may inure to the benefit of any individual member of the organization. Bingo proceeds collected by not-for-profit organizations are used to fund various projects such as veterans homes, Relay for Life, drug awareness programs, prevention of child abuse, cancer care and research, Alzheimer's care and research, Kidney Foundation, Make-A-Wish Foundation, Boy & Girl Scouts, Ronald McDonald House, various religious organizations, Boys State, scholarships, sight and hearing care for impoverished citizens, transportation services to burn centers, and many more.

The bingo industry introduced a new line of pull-tab products during Fiscal Year 2009 that are played in conjunction with the bingo equipment such as the ball selection equipment and the display board. These pull-tabs are referred to as event tickets. Some of the licensees have introduced the event tickets to their players and have been quite successful in increasing their overall pull-tab sales.

More than \$100 million has been generated in tax revenue since bingo was legalized. All bingo tax is deposited into the Proceeds for Education Fund. A comparison of tax paid per file period for July 2010 through June 2011 reflects a continued decline in taxes reported for bingo paper sales; however, taxes reported for pull-tab sales continues to increase since the introduction of event tickets. The chart below represents the actual tax reported for bingo paper and pull-tabs for the past five fiscal years.

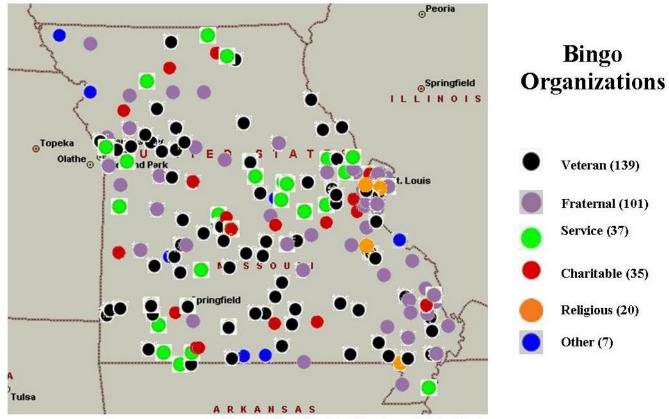
Actual Tax Reported For File Period								
YEAR	FY07	FY08	FY09	FY10	FY11			
PAPER	\$1,477,910.93	\$1,401,276.34	\$1,351,452.78	\$1,278,620.17	\$1,182,732.14			
PULL-TAB	\$764,138.27	\$718,314.15	\$864,143.90	\$900,904.72	\$954,922.01			
TOTAL	\$2,242,049.20	\$2,119,590.49	\$2,215,596.68	\$2,179,524.89	\$2,137,654.15			

The charts below reflect the total bingo taxes deposited and the total number of licensees over the past four years. The bingo tax deposited is different than the tax reported per file period because of the due date of reporting. Reports are due the last day of the month following the month in which the bingo card or pull-tab was sold; therefore, the tax collected for certain file periods during the fiscal year may be included in different fiscal year deposits.

TYPE OF LICENSE	FY08	FY09	FY10	FY11
REGULAR BINGO	384	365	353	339
SPECIAL BINGO				
(Valid for one event from 1 to 7 days)	291	284	279	295
ABBREVIATED PULL-TAB				
(Valid for 24 hours, limit 4 per calendar year)	126	106	125	136
SUPPLIER	6	4	4	3
MANUFACTURER	11	11	11	9
HALL PROVIDER	114	114	108	101



Total Deposits into Proceeds For Education									
Year	FY08	FY09	FY10	FY11					
Tax Collected	\$2,154,877.66	\$2,142,814.76	\$2,198,919.48	\$2,157,213.77					
Interest Earned	\$35,137.54	\$23,991.20	\$13,839.13	\$9,202.99					
Total	\$2,190,015.20	\$2,166,805.96	\$2,212,758.61	\$2,166,416.76					



Organizations by City (Condensed Data Map)



Missouri State Highway Patrol

The Gaming Division, pursuant to a memorandum of understanding with the Missouri Gaming Commission, provides criminal and regulatory enforcement of gaming operations within the state. Under the command of Captain Kevin A. Geiger, the division is divided into four sections: Administrative Services, Investigations, Eastern District Enforcement and Western District Enforcement. The Gaming Division is one of the Patrol's largest divisions, with an authorized strength of 120 uniformed members and two civilians and one student intern. The staffing of 120 troopers assigned to the Gaming Division does not impact or reduce the number of troopers assigned to patrol Missouri roadways, as allocated by the legislature.

The Gaming Division was established on May 1, 1994, by order of Colonel Fred M. Mills, and was the first new division established within the Patrol since the creation of the Division of Drug and Crime Control in 1983. Strict criminal and regulatory enforcement, as well as meticulous investigations are essential elements to the successful regulation of legalized gambling in Missouri. Because of its history of service with distinction and integrity, the Patrol was given the responsibility of providing investigative, regulatory and criminal law enforcement services, which ultimately police the gaming industry.

The Administrative Services Section, under the supervision of Lieutenant D. Keith Johnson oversees the collection and preservation of evidence and property, motor equipment fleet management, training, criminal records, case management, overtime, personnel actions and special projects. The Administrative Services Section processed 414 containers of criminal evidence during the last reporting period.

The Investigations Section, under the supervision of Lieutenant Rex M. Scism is divided into two units, the Background Unit and the Charitable Games Unit. The Background Unit was involved with 509 investigations during the past year to determine the suitability of licensees, suppliers and vendors. The Charitable Games Unit oversees 339 licensed bingo operators and is also charged with conducting background investigations on both charitable gaming and riverboat supplier companies. During the last reporting period, 11 felons were denied authority to participate in bingo operations due to the efforts of the Investigation Section.

The Enforcement Section is divided into two districts. The Eastern District is under the supervision of Lieutenant Andrew J. Ley. The Western District is under the supervision of Lieutenant Robert E. Zubeck. Officers assigned to the Enforcement Units are responsible for enforcing both Missouri criminal statutes and Missouri Gaming Commission regulations on the 13 licensed casino properties. The number of licensed casino properties went down to 12 with the closing of the President Casino and the subsequent surrendering of their Gaming License to the Missouri Gaming Commission. This license was later awarded to Isle of Capri who is currently building a casino in Cape Girardeau scheduled to open in 2012. Troopers assigned to the Enforcement Units conducted 2,275 criminal investigations, made 3,300 arrests, generated 8,860 Gaming Reports and processed 666 disassociated persons (problem gamblers).

All four sections of the Patrol's Gaming Division are provided clerical support from the Administrative Office Support Assistant, Mrs. Jill E. Speckhals, Information Analyst, Ms. Faith A. Anderson and Student Intern Ms. Caitlin P. Fall.

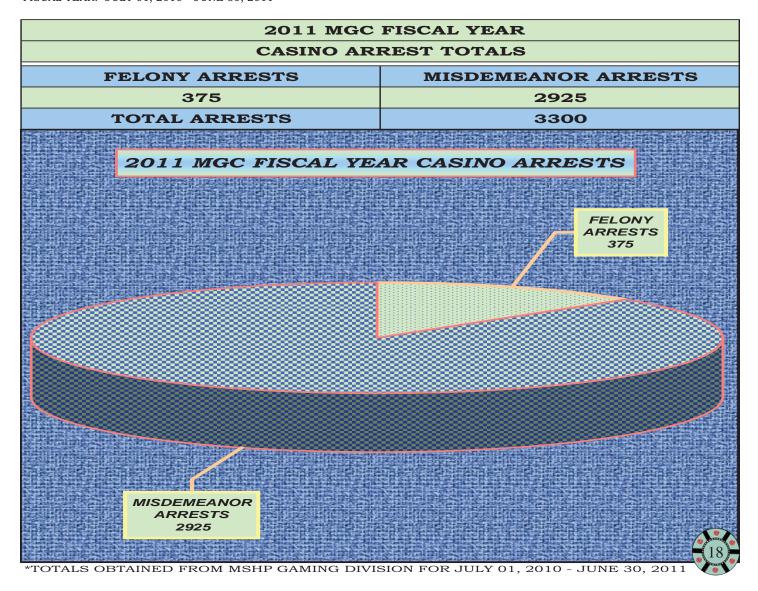
The following charts depict arrests and other activities for all casinos statewide:



2011 MGC FISCAL YEAR CASINO ARREST TOTALS

BOAT	JUL	AUG	SEP	ОСТ	NOV	DEC	JAN	FEB	MAR	APR	MAY	JUN	TOTAL
AMERISTAR KC	17	26	14	37	12	19	13	43	29	37	54	45	346
AMERISTAR SC	25	29	36	25	12	22	32	28	36	42	42	21	350
ARGOSY	32	20	16	19	27	25	22	27	27	29	6	24	274
HARRAH'S MH	39	17	26	29	16	11	21	16	17	8	25	9	234
HARRAH'S NKC	22	27	16	7	14	18	21	22	5	29	9	5	195
IOC-BN	4	6	3	4	7	4	7	12	12	6	1	4	70
ІОС-КС	22	36	24	37	40	19	67	20	18	42	37	31	393
LADY LUCK/IOC	1	2	0	2	6	1	1	3	7	2	1	3	29
LUMIERE PLACE	76	90	87	71	91	132	109	65	100	80	97	96	1094
MARK TWAIN	0	8	2	2	1	4	5	4	2	4	0	2	34
RIVER CITY	22	12	22	16	15	17	20	23	26	41	8	26	248
ST. JO	1	3	1	3	4	6	3	4	3	1	2	2	33
TOTALS	261	276	247	252	245	278	321	267	282	321	282	268	3300

*TOTALS OBTAINED FROM MSHP GAMING DIVISION DISTRICTS FISCAL YEAR: JULY 01, 2010 - JUNE 30, 2011



Disassociated Persons Program

MGC has a statewide voluntary self-exclusion program, also known as the List of Disassociated Persons, providing problem and compulsive gamblers with a means to acknowledge they have a problem and to take personal responsibility for it. There were 15,853 individuals on the List at the close of Fiscal Year 2011.

In addition, MGC is a member of the Missouri Alliance to Curb Problem Gambling. The Alliance is responsible for addressing the public health implications of gambling and problem gambling.

List of Excluded Persons

The Commission's power to exclude persons from Missouri riverboat gaming casinos emanates from the Missouri Gaming Statute and, more specifically, the State Regulations. Under these provisions the Commission has the power and duty to exclude persons who have committed crimes of moral turpitude or gambling related crimes, as well as persons of unsavory reputation or persons on a valid and current exclusion list from another jurisdiction within the United States.

Our Involuntary Exclusion List is available to review online and can be accessed directly from the Commission's home page at www.mgc.dps.mo.gov. The involuntary exclusion list features identifying information and a photograph of each person on the list.

Licensing

The Missouri Gaming Commission has statutory responsibility for licensing excursion gambling boats, their parent companies, suppliers of gaming equipment, and the officers, directors, trustees, proprietors, managing agents, and general managers thereof, as well as all employees participating in gaming operations within the state in any capacity. Licensing of entities and individuals ensures the businesses and employees involved in the gaming industry in Missouri meet the standards established by the Commission and are suitable to hold a license. Licensing staff currently administers the licensing and annual license renewal processes of twelve excursion gambling boats, six parent companies, thirty-four supplier licensees and applicants, twelve liquor licensees, and approximately 11,000 occupational licensees.

An enhanced statewide automated licensing system provides a vehicle through which each casino's human resources department can enter occupational licensee applicant data and submit license renewals via a web-based link. The system facilitates the commission's ability to license and track all entity and occupational licenses, as well as generate monthly invoices for fees associated with applications, licenses issued, duplicate licenses, and renewals. Licensing fees generate in excess of \$1.75 million per year, while background investigations conducted on licensees result in approximately \$1 million in reimbursable expenses.

Financial Investigations

The Financial Investigations Section consists of former Internal Revenue Service analysts and investigators who are trained in the areas of corporate finance, organizational structures and SEC reporting and who possess the necessary expertise to complete comprehensive corporate financial and legal investigations. These investigators conduct background and financial investigations on corporate applicants, partnerships, limited liability companies, sole proprietorships and publicly traded corporations applying for gaming licenses in Missouri, as well as the officers, directors, trustees, proprietors, managing agents, general managers and beneficial shareholders thereof.

This corporate investigation includes a review of the financial viability of a company for the five-year period preceding the application, and incorporates reference checks with the SEC to determine if the company is or has been the subject of an investigation for any illegal activity.

Additionally, each registered publicly traded corporation is constantly monitored which includes a review of all SEC filings, forms and reports, press releases and other financial and legal disclosures.



Missouri Gaming Commission Fund Balance Report Revenue from Cash Receipts Fiscal Year 2011 as of June 30, 2011

Beginning Balance

\$1,824,041.96

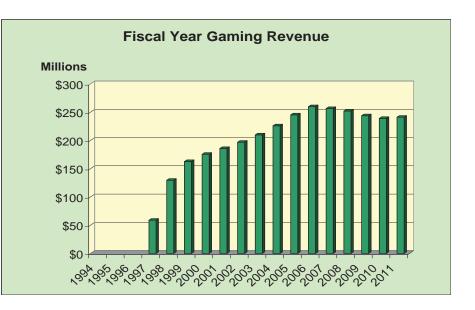
Revenue		Gaming Commission Expenses			
License Fees		Salaries	\$12,193,859.70		
Gaming License Application Fee	\$530,000.00	Fringe Benefits	\$7,371,148.15		
Bingo License Fee	\$25,715.00	Travel In-State	\$118,173.66		
Bingo Hall Provider License	\$7,100.00	Travel Out-of-State	\$88,385.01		
Bingo Supplier License	\$4,000.00	Supplies	\$74,900.55		
Bingo Manufacturer License	\$10,000.00	Professional Development	\$55,771.27		
Level 1 Occupational License Application Fee	\$16,000.00	Communication Serv & Supplies	\$254,037.22		
Level 2 Occupational License Application Fee	\$174,975.00	Professional Services	\$383,066.93		
Supplier Level 2 Occupational Lic Application Fee	\$10,425.00	Housekeeping & Janitor Services	\$4,135.37		
Supplier Level 2 Annual Occupational License Renewal	\$22,950.00	Maintenance & Repair Services	\$184,972.35		
Gaming License Renewal Fee	\$225,000.00	Computer Equipment	\$260,800.09		
Level 1 Occupational License Renewal Fee	\$12,800.00	Office Equipment	\$18,193.50		
Level 2 Occupational License Renewal Fee	\$485,250.00	Other Equipment	\$7,320.16		
Supplier License Application Fee	\$40,000.00	Property and Improvements	\$6,314.79		
Supplier Annual License Renewal Fee	\$127,074.23	Building Lease Payments	\$2,498.53		
Replacement Gaming License	\$13,635.00	Equipment Rental & Leases	\$568.00		
Class A - Key License Renewal Fee	\$27,250.00	Building Lease Payments	\$492,119.50		
Supplier Key & Level 1 Application Fee	\$23,000.00	Miscellaneous Expenses	\$9,817.31		
Supplier Key & Level 1 License Fee	\$22,624.52	Total MGC Expenses	\$21,526,082.09		
Junket Supplier Application Fee	\$1,000.00	·			
Junket Supplier License Fee	\$500.00	Other Expense & Transfers			
Liquor License	\$7,000.00	Attorney General Salaries	\$91,891.92		
Total License Fees	\$1,786,298.75	Attorney General Expense & Equipment	\$35,694.34		
Reimbursements	* , ,	MSHP Vehicle Maintenance	\$254,115.44		
MGC Reimbursement - Company Background	\$63,615.62	MSHP Gasoline	\$449,923.00		
MGC Reimbursement - Level 1 Background	\$258,447.53	MSHP Academy PS	\$153,536.56		
MGC Reimbursement - Supplier Background	\$711,621.63	MSHP Academy E&E	\$79,527.76		
MGC Reimbursement - Enforcement	\$13,268,258.00	MSHP Admin PS	\$31,716.00		
Total Reimbursements	\$14,301,942.78	MSHP Institution	\$50,281.00		
Other Income	<i>•••••••••••••••••••••••••••••••••••••</i>	Refunds	\$27,850.00		
Admission Fees	\$54,296,354.00	Juvenile Court Diversion	\$498,624.78		
Gaming Commission Administrative Income	\$53.17	Total Other Expenses & Transfers	\$1,673,160.80		
Witness Fees	\$94.12		+-,,		
Time Deposits Interest	\$1.923.03	Appropriated Transfers			
US/Agency Securities Interest	\$21,688.92	Veterans Commission CI Trust Fund	\$6,600,000.00		
Employee Personal Exp Reimbursement	\$544.46	Missouri National Guard Trust Fund	\$4,000,000.00		
Transfer in of Bingo Fund Balance	\$1,038.09	Missouri College Guarantee Fund Transfer	\$5,000,000.00		
Vendor Refunds	\$4,919.63	Early Childhood Development Fund Transfer FY 2011	\$29,174,580.50		
Rebates	\$2,881.22	Early Childhood Development Fund Transfer FY 2010	\$1,824,041.96		
	<i>42,00022</i>	Compulsive Gamblers Fund Transfer FY 2011	\$297,683.81		
Total Other Income	\$54,329,496.64	Cost Allocation Plan Transfer to General Revenue	\$718,609.00		
	<i>vo</i> 1,020, 100101	Total Appropriated Transfers	\$47,614,915.27		
Total All Revenue	\$70,417,738.17	Total All Expenses & Transfers	\$70,814,158.16		
		Cash Balance*	\$1,427,621.97		

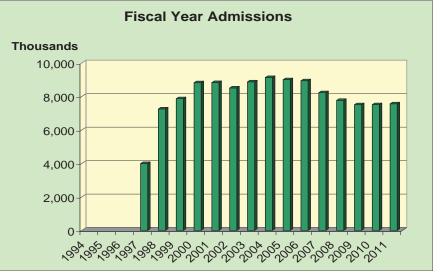
*On July 8, 2011 the remaining cash balance was distributed to the Early Childhood Development Education and Care Fund.



Ameristar Casino Kansas City

General Manager: Sean Barnard 3200 N. Ameristar Drive Kansas City, Missouri 64161 (816) 414-7000 Date Licensed: December 19, 2000 Gaming Space: 140,000 Square Feet Electronic Gaming Devices: 2,840 Table Games: 74 Buffet, (6) Specialty Restaurants, Deli & Food Court Parking Garage 200-Room Hotel 18-Screen Movie Theatre, Concert Hall Total Capital Investment in Property since Company Purchase: \$413,551,300 Total Capital Investment in Property for Fiscal Year: \$10,013,712 Total Employee Compensation: \$42,219,108 Real Estate/Personal Property Tax: \$4,370,699 State Sales Tax: \$1,608,797 State Withholding Tax on Jackpots: \$1,508,328 Federal Withholding Tax on Jackpots: \$1,566,709 City Lease Payments: \$215,000 Charitable Donations: \$415,770 Total Employment: 1,318 Minority Employment: 497 Female Employment: 603









City of Kansas City

Equipment	Adopted FY 2010-11	Adopted FY 2011-12
City Fleet Replacement	\$5,974,245	\$6,836,645
Capital Maintenance		
Roadways and Street Markings		
Street Resurfacing	\$439,706	\$2,459,956
Street Markings	\$500,000	\$0
Sidewalks	\$300,000	\$300,000
Parks, Roads and Parking Lots	\$116,453	\$0
Boulevard Reconstruction	\$587,273	\$500,000
Subtotal:	\$1,943,432	\$3,259,956
Streetlight System		
Streetlight Upgrade Debt Service	\$6,686,088	\$6,668,128
Streetlight Maintenance	\$670,957	\$0
Subtotal:	\$7,357,045	\$6,668,128
Public Facilities		
Facilities Capital Maintenance	\$843,644	\$285,271
Zoo	\$100,000	\$0
Community Centers	\$500,000	\$500,000
Park Maintenance	\$351,460	\$0
Swimming Pool Maintenance	\$52,174	\$0
Lake Restoration	\$200,000	\$0
City Fountain Maintenance	\$353,000	\$0
Playground Equipment	\$300,000	\$0
Ballfield Renovation	\$125,000	\$0
Subtotal:	\$2,825,278	\$785,271
Capital Maintenance Total:	\$12,125,755	\$10,713,355
Total Gaming Funds Allocated:	\$18,100,000	\$17,550,000

SOURCE: City of Kansas City



Improvements Accomplished from Local Gaming Revenues

Improvements to the Gregg/Klice Community Center

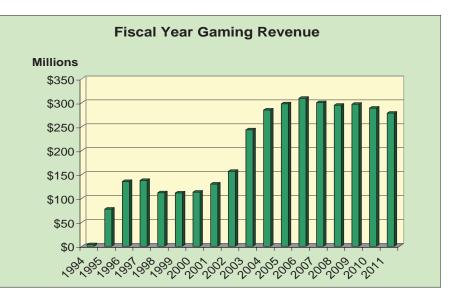


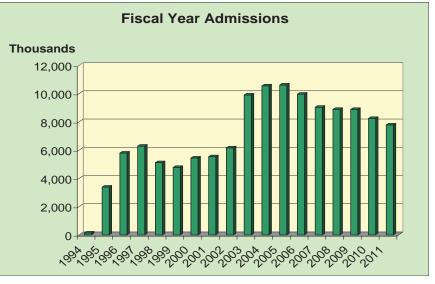
Ameristar Casino St. Charles

General Manager: Jim Franke 1260 South Main Street St. Charles, Missouri 63301 (314) 940-4300

Date Licensed: December 19, 2000 Gaming Space: 130,000 Square Feet Electronic Gaming Devices: 2,738 Table Games: 72 Buffet, (6) Specialty Restaurants & Deli 400-Room Hotel Meeting space, Ballrooms Parking Garage

Total Capital Investment in Property since Company Purchase: \$764,508,766 Total Capital Investment in Property for Fiscal Year: \$8,295,408 Total Employee Compensation: \$51,024,017 Real Estate/Personal Property Tax: \$6,632,352 State Sales Tax: \$2,128,334 State Withholding Tax on Jackpots: \$2,064,883 Federal Withholding Tax on Jackpots: \$1,783,679 Charitable Donations: \$220,098 Total Employment: 1,564 Minority Employment: 596 Female Employment: 730









CITY OF ST. CHARLES

	Actual	Budget
DESCRIPTION	CY 2010	<u>CY 2011</u>
Stormwater Projects:		
Debt Service - Stormwater Bonds	840,000	780,000
Miscellaneous Stormwater Projects	100,000	250,000
Misc Creek Bank stabilization	100,000	250,000
NPDES program	20,000	20,000
Creek bank cleaning	30,000	10,000
Boone's Lick Box Culvert	150,000	
Cole Creek (Canary to Hunters Ridge)	400,000	
Cole Creek (Droste to Ruth)		850,000
Oak Trail Flood Protection	450,000	
Sunset /Valley Drive Storm Sewer	350,000	
Bee-Jay Drive Storm Sewer	165,000	
Boschert Creek (W Adams to Clark)		300,000
Total	2,605,000	2,460,000
Street Projects:		
Street Contingency	70,000	100,000
Sidewalk Extensions	60,000	30,000
Traffic Calming	15,000	15,000
High Visibility Traffic Markings		80,000
Elm Street Widening	140,000	
Street Lighting	55,000	60,000
Bridge Maintenance	60,000	50,000
Diekamp Lane Reconstruction	605,000	
Droste & Ruth Intersection Improvements		40,000
Reconstruction of Hackmann Road @ Kettering		300,000
Mercantile Sidewalk		140,000
Street Sweeper		250,000
Platform Lift Truck		85,000
Anti-Icing System		200,000
N. Fairgrounds Rd. Ext (Boone Ave to 1st Capitol)	1,700,000	
Street Division Facility	130,000	440,000
Total	2,835,000	1,790,000

	Actual <u>CY 2010</u>	Budget CY 2011
Police Department:		
Personnel Costs	2,649,551	3,252,560
Personnel Costs - Dare/SRO program	767,162	941,760
Total	3,416,713	4,194,320
Fire:		
Personnel Costs	2,088,387	2,563,680
Total	2,088,387	2,563,680
Economic Development/Redevelopment:		
Economic Development Fund	300,000	100,000
Community Center Project	200,000	
Arena Project	300,000	300,000
Total	800,000	400,000
Parks		
Accessible Playgrounds	220,000	
Total	220,000	
Other Facilities		
Foundry Art Center	165,000	165,000
Cemetery Office Refurbishment	80,000	
Total	245,000	165,000
Facilities Maintenance:		
Senior Center Improvements	10,000	55,000
ADA Upgrades - St Charles Historical Society	200,000	
Undgerground Sprinkler @ Veteran's Memorial		5,000
City Hall Repair & Renovation		330,000
Holiday Lighting	30,000	35,000
Total	240,000	425,000
Other:		
Personnel Costs	1,598,255	1,962,000
Facade Improvement - other	75,000	40,000
Total	1,673,255	2,002,000
Grand Total	5,440,000	4,250,000

SOURCE: City of St. Charles



Bee-Jay Drive Storm Sewer Project

Improvements Accomplished from Local Gaming Revenues



Buckingham Green, Park & College Creek Bank Stabilization



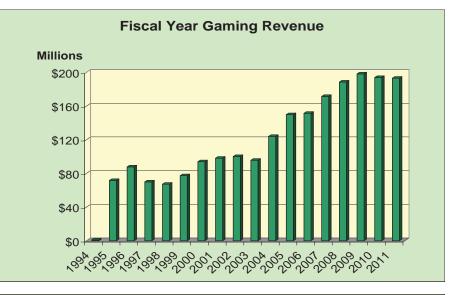


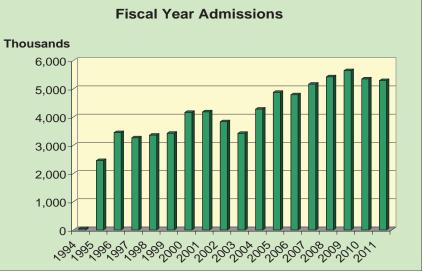
New Town Boulevard Reconstruction

Argosy Riverside Casino

General Manager: Ameet Patel 777 NW Argosy Parkway Riverside, Missouri 64150 (816) 746-3100 Date Licensed: June 22, 1994 Gaming Space: 62,000 Square Feet Electronic Gaming Devices: 1,894 Table Games: 39 Buffet, (2) specialty restaurants, Deli & Coffee House 258-Room Hotel Meeting Space Parking Garage Total Capital Investment in Property since Company Purchase: \$235,864,076 Total Capital Investment in Property for Fiscal Year: \$7,822,744 Total Employee Compensation: \$36,583,454 Real Estate/Personal Property Tax: \$2,898,860 State Sales Tax: \$1,047,708 State Withholding Tax on Jackpots: \$1,476,881 Federal Withholding Tax on Jackpots: \$1,929,752 City Lease Payments: \$4,936,445 Charitable Donations: \$170,236 Total Employment: 946 Minority Employment: 382

Female Employment: 492







City of Riverside

Assistance to Other Entities		Equipment Purchases	
Northland Health Care	\$ 35,000	GIS	\$ 29,300
Miles of Smiles	15,000	Wayside Horns	140,800
United Community Services	15,000	City Signage	27,200
Platte Senior Services	20,000	City Radio System	1,911,400
American Red Cross	5,000	Public Works Equipment	39,800
Synergy	5,000	Public Safety Vehicles	122,800
Park Hill School District Summer Reading	7,500	Fire Truck	500,000
MOCSA	5,000	Street Sweeper	186,600
Joplin Assistance	6,443	Website Update	42,700
		Telephone System Upgrades	167,200
Major Thoroughfare/Infrastructure		Computer Equipment	51,500
Vivion Road Bridge & 48th Street	776,000		
Street Maintenance Program	946,000	Community Services	
Northwood Rd	852,700	Ambulance Services for Residents	48,900
Facility Improvements	113,300	Transit Services for Residents	40,000
		Fire & Police Athletic League	7,000
Park Improvements		City Wide Trash Collection	97,300
Park/Trail Improvements	371,700	Residents Community Center	
		Memberships	172,000
Horizon Development Commitment		Master Plan Update	36,900
900 Acre Commerical Park	8,140,000		
		Total for FY 2010-2011	\$ 14,935,043

SOURCE: City of Riverside



Improvements Accomplished from Local Gaming Revenues Renner Brenner Park Playground Equipment

Fire Truck

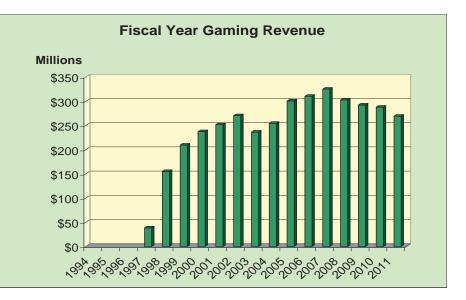


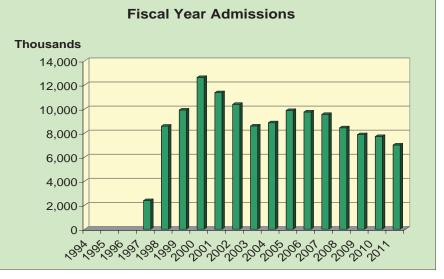
Harrah's Maryland Heights

General Manager: Michael St. Pierre 777 Casino Center Drive Maryland Heights, Missouri 63146 (314) 770-8100

Date Licensed: March 11, 1997 Gaming Space: 120,000 Square Feet Electronic Gaming Devices: 2,503 Table Games: 86 Buffet, (4) specialty restaurants, Coffee House & Deli 502-Room Hotel Meeting Space Parking Garage

Total Capital Investment in Property since Company Purchase: \$541,516,214
Total Capital Investment in Property for Fiscal Year: \$3,059,702
Total Employee Compensation: \$47,546,621
Real Estate/Personal Property Tax: \$6,622,503
State Sales Tax: \$1,130,209
State Withholding Tax on Jackpots: \$3,200,998
Federal Withholding Tax on Jackpots: \$2,180,626
Charitable Donations: \$40,734
Total Employment: 1,349
Minority Employment: 583
Female Employment: 652









City of Maryland Heights

2010 General Fund	
Operating expenses-Police Department	\$1,400,000
Other operating costs	2,241,858
Total Operating Expenses	3,641,858
Residential trash, recycling, and yard waste services	1,668,830
Total General Fund	5,310,688
2010 Parks Fund	
Provides funding for park and recreation programs	479,600
2010 Capital Improvement Projects	
Street maintenance-concrete and asphalt	1,416,568
Cumberland Ave	327,906
Park Land Acquisition	184,590
Parkwood Lane	2,515,756
Craigshire Drive	1,893,665
Lackland Road	1,689,713
Essex Avenue	1,240,778
Reading Avenue	218,439
Other street improvements	241,538
Dorsett Road Walkway	250,000
Westline Industrial Drive	1,911,068
Dorsett Road at Progress Parkway improvements	3,018,124
Public Works Dump Truck	253,711
Computer software upgrades	128,575
Capital improvement project management	414,000
Total Capital Improvement Expenditures	15,704,431
Total expenditures in 2010 of gaming funds	\$21,494,719
Gaming taxes received-2010	\$13,192,688
Use of gaming taxes received in prior years	\$8,302,031

SOURCE: City of Maryland Heights



Lackland Road





Improvements Accomplished from Local Gaming Revenues



Westline Industrial Drive

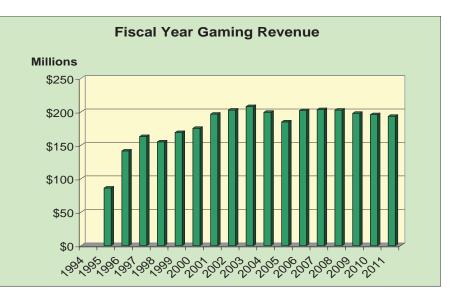


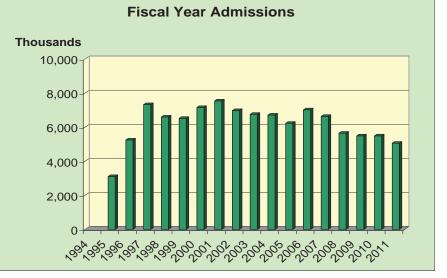
Harrah's North Kansas City

General Manager: Thomas Cook One Riverboat Drive North Kansas City, Missouri 64116 (816) 472-7777

Date Licensed: September 22, 1994 Gaming Space: 63,300 Square Feet Electronic Gaming Devices: 1,585 Table Games: 62 Buffet, (4) specialty restaurants, Coffee House 200-Room Hotel Meeting Space Parking Garage

Total Capital Investment in Property since Company Purchase: \$335,246,533
Total Capital Investment in Property for Fiscal Year: \$1,730,736
Total Employee Compensation: \$38,399,443
Real Estate/Personal Property Tax: \$3,646,022
State Sales Tax: \$989,629
State Withholding Tax on Jackpots: \$1,995,438
Federal Withholding Tax on Jackpots: \$1,995,438
Federal Withholding Tax on Jackpots: \$1,563,047
City Lease Payments: \$3,846,296
Charitable Donations: \$475,442
Total Employment: 1,061
Minority Employment: 360
Female Employment: 503









City of North Kansas City

	20	cal Year 09-2010 Actual enditures	20 A	scal Year 010-2011 .pproved Budget		iscal Year 2009-2010 Actual penditures	2	iscal Year 010-2011 Approved Budget
Public Relations					Equipment			
Branding Committee	\$	9,868	\$	2,000	Administration	\$ 6,481	\$	30,000
Business Council		31,708		25,000	Fire Department	159,197		275,000
Centennial Celebration		3,059		30,000	Police Department	1,058,200		237,900
Second Saturdays & Jazz Jam		18,526		27,000	Public Works - Buildings & Grounds	8,151		5,000
Employee Wellness Program		20,027		23,700	Codes Compliance	20,303		-
Friday in the Park		9,806		11,000	Total Equipment	\$ 1,252,332	\$	547,900
Neighborhood Day		2,676		5,000	Information Technology			
Regional Forensic Lab		-		55,000	Police Department	\$ -	\$	200,780
Safety Committee		-		3,500	Interdepartmental	110,420		63,500
Saturday in the Square		3,568		-	Total Information Technology	\$ 110,420	\$	264,280
Snake Saturday Parade		40,478		40,000	Infrastructure	\$ 28,747	\$	910,000
Snake Saturday BarBQ		10,000		10,000	Land Acquisition	\$ 11,382,684	\$ [•]	14,489,320
Summer Funfest - Cruise Night		12,000		12,000	Land Improvements	\$ 21,872	\$	120,000
Winter Wonderland		5,883		10,000	Partnerships	\$ -	\$	100,000
Total Services & Public Relations	\$	240,832	\$	818,400	Interfund Transfers Out			
Building Improvements					Transfer to General Fund	\$ -	\$	2,300,000
Fire Department					Transfer to Park Fund	55,000		55,000
Station 2 Generator	\$	-	\$	80,000	Transfer to Health Insurance Reserve	85,000		73,200
Garage Doors & Exhaust Systems		11,858		-	Transfer to Library Fund	4,000		4,000
Administration					Transfer to Library Reserve	200,000		200,000
City Hall Security Rehab		150,917		-	Transfer to Communications Fund	658,000		542,300
City Hall Ladder Safety Cage		-		6,500	Transfer to Water Fund	1,100,000		-
Public Works - Buildings & Grounds					Total Interfund Transfers Out	\$ 2,102,000	\$	3,174,500
Building Security System		10,996		-				
Total Building Improvements	\$	173,771	\$	86,500	Total Expenditures	\$ 15,312,658	\$2	20,510,900

SOURCE: City of North Kansas City



North Kansas City Community Center Improvements Accomplished from Local Gaming Revenues





Gentry Park

North Kansas City Police Department

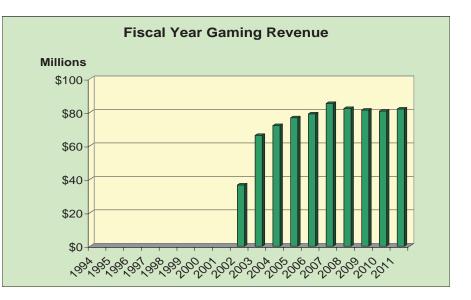


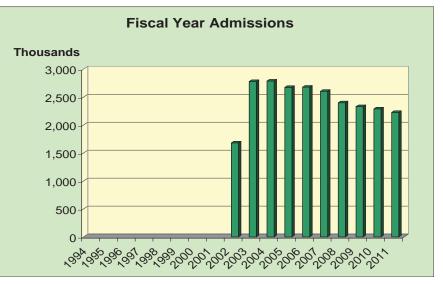
Isle of Capri - Boonville

General Manager: Barron Fuller 100 Isle of Capri Boulevard Boonville, MO 65233 (660) 882-1200

Date Licensed: December 6, 2001 Gaming Space: 28,000 Square Feet Electronic Gaming Devices: 991 Table Games: 19 Buffet, (1) Specialty Restaurant & Deli Meeting Space, Ballroom 120-Room Hotel

Total Capital Investment in Property since Company Purchase: \$99,456,000 Total Capital Investment in Property for Fiscal Year: \$1,901,000 Total Employee Compensation: \$13,944,000 Real Estate/Personal Property Tax: \$600,000 State Sales Tax: \$323,000 State Withholding Tax on Jackpots: \$845,000 Federal Withholding Tax on Jackpots: \$1,293,000 Charitable Donations: \$69,000 Total Employment: 493 Minority Employment: 38 Female Employment: 269









CITY OF BOONVILLE

Expenditures	FY 2010-2011	Expenditures	FY 2010-2011
Audit fees	\$ 1,120	Wastewater Plant - Sewer Extension	\$ 11,158
Howard County Sheriff's Department	31,250	Wastewater - Lift Station Maintenance	23,747
Howard County Prosecuting Attorney	18,750	Summer Recreation Program	6,021
New Franklin Police Department	12,500	Ballfield Turf Program	1,613
Cooper County Sheriff's Department	43,750	Street Tree Maintenance	11,715
Cooper County Prosecuting Attorney	25,000	Police Cars (2)	48,013
Moniteau County Sheriff's Department	5,000	Computer Equipment	1,596
Mustang	18,000	Drainage Projects	294,553
City of Otterville	1,000	Street Overlay Program	394,347
City of Bunceton	1,000	Demolitions	5,839
City of Pilot Grove	2,000	Insurance - Property/Business Interruption	36,978
City of Prairie Home	1,000	Codification	4,355
Boonslick Y.M.C.A.	64,800	Riviera Drive	19,931
Unlimited Opportunities	7,000	Planning Related	29,566
Friends of Historic Boonville	2,500	ADA Projects	21,843
Boonville Jaycees	2,000	Miscellaneous Engineering	11,973
Neighbors Helping Neighbors	12,164	Claims/Insurance Deductible	18,242
Boonville Farmer's Market	1,000	Street Department Equipment	49,677
Concerned Citizens for Black Community	2,500	Southeast Sewer Project	370,503
Boonslick Senior Center	10,000	Police Canine & Training	5,564
Transfer to General Fund (Operations)	770,000	Sidewalk Program	7,527
Transfer to Solid Waste	20,000	Park, Health, Street Equipment	119,754
Debt Service Payment 2008 and 2010 COP's	685,399	Parking Lot	17,500
Water Line - Krohn Tower to Poplar	134,590	Visitor Center	50,000
Water Plant - Chemical Monitoring System	8,628	Park Slope Stabilizations	26,869
Water Plant - Basin Scrapper Repair	46,499	Siren (Warning) Maintenance	7,639
Water Plant - Clean Filter Media	34,858	Rural Street Pipe Repairs	37,603
Water Plant - Yard Valves/Piping	22,077	Other Various Small Items	74,465
Water Plant - Concrete Repair	15,000		
Water Plant - Pump Work for Tower	108,191		
Water Plant - Lower Level Ventilation	13,432		
Water Plant - Metering System/Box	72,944		
Wastewater Plant - Disinfection Project	19,223		
Wastewater Plant - Repair Valve Splitter Box	29,036		
Wastewater Plant - Telemetry to Lift Station (2)	35,198		
Wastewater Plant - Engineering Study	35,480		

SOURCE: City of Boonville

Water Plant - CO₂ Injection Project

Wastewater Plant - Collection System - Rehab



Improvements Accomplished from Local Gaming Revenues City Pool

87,379

240,061

TOTAL \$ 4,348,920

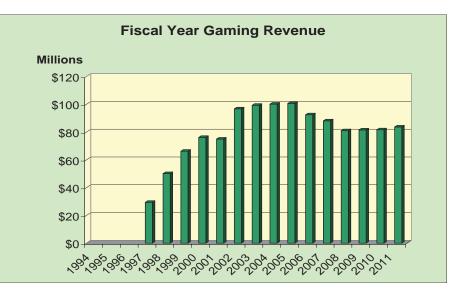
CO₂ Tank

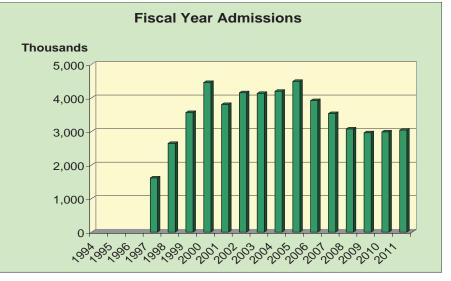
Isle of Capri - Kansas City

General Manager: Chet Koch 1800 E. Front Street Kansas City, Missouri 64120 (816) 855-7777

Date Licensed: June 6, 2000 Gaming Space: 45,300 Square Feet Electronic Gaming Devices: 1,163 Table Games: 22 Buffet, (1) Specialty Restaurant & Deli Parking Garage

Total Capital Investment in Property since Company Purchase: \$98,177,114
Total Capital Investment in Property for Fiscal Year: \$3,066,614
Total Employee Compensation: \$18,900,784
Real Estate/Personal Property Tax: \$516,026
State Sales Tax: \$265,260
State Withholding Tax on Jackpots: \$369,400
Federal Withholding Tax on Jackpots: \$666,039
City Lease Payments: \$2,759,269
Charitable Donations: \$56,043
Total Employment: 485
Minority Employment: 237
Female Employment: 217









City of Kansas City

Equipment		Adopted FY 2010-11	Adopted FY 2011-12
City Fleet Replacement		\$5,974,245	\$6,836,645
Capital Maintenance			
Roadways and Street Markings			
Street Resurfacing		\$439,706	\$2,459,956
Street Markings		\$500,000	\$0
Sidewalks		\$300,000	\$300,000
Parks, Roads and Parking Lots		\$116,453	\$0
Boulevard Reconstruction		\$587,273	\$500,000
	Subtotal:	\$1,943,432	\$3,259,956
Streetlight System			
Streetlight Upgrade Debt Service		\$6,686,088	\$6,668,128
Streetlight Maintenance		\$670,957	\$0
-	Subtotal:	\$7,357,045	\$6,668,128
Public Facilities			
Facilities Capital Maintenance		\$843,644	\$285,271
Zoo		\$100,000	\$0
Community Centers		\$500,000	\$500,000
Park Maintenance		\$351,460	\$0
Swimming Pool Maintenance		\$52,174	\$0
Lake Restoration		\$200,000	\$0
City Fountain Maintenance		\$353,000	\$0
Playground Equipment		\$300,000	\$0
Ballfield Renovation		\$125,000	\$0
	Subtotal:	\$2,825,278	\$785,271
	· · · · · · · · · · · · · · · · · · ·		<u></u>
Capital Main	tenance Total:	\$12,125,755	\$10,713,355
Total Gaming Fu	nds Allocated:	\$18,100,000	\$17,550,000

SOURCE: City of Kansas City

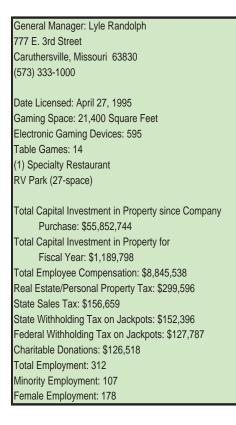


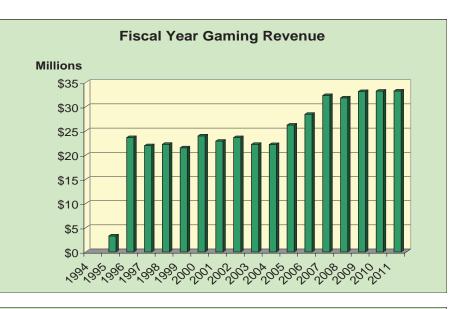
Improvements Accomplished from Local Gaming Revenues Repaving Roads throughout the City

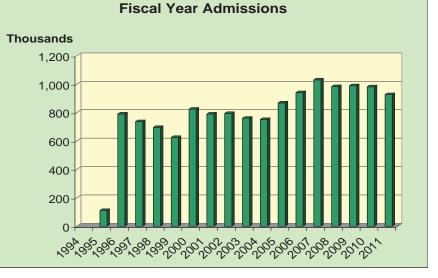
Compressed Natural Gas Truck Fleet Maintenance



Lady Luck of Caruthersville











City of Caruthersville

GAMING REVENUE EXPENDITURES	2006-07 2007-08		2008-09		200	9-10 BUDGET		
<u>Drainage</u>								
Drainage			\$	575,907.50	\$	610,733.80	\$	200,000.00
Water/Wastewater Improvements								
Water Tower Maintenance			\$	12,646.00				
Sewer Line Replacement					\$	229,545.50		
Lift Station Replacement			\$	301,795.58				
Street Improvements								
Miscellaneous Street Improvements	\$	18,431.98	\$	27,879.18			\$	200,000.00
Public Safety								
CIF Funding	\$	7,377.68	\$	10,000.00				
Additional Police Officers	\$	93,871.56			\$	97,233.21	\$	100,333.56
Fire Department Equipment							\$	25,000.00
Humane Shelter Building			\$	4,120.00	\$	-		
Police Computer Software			\$	16,476.13				
Police Equipment					\$	13,546.39	\$	78,000.00
Other Infrastructure								
Sidewalks	\$	1,392.50	\$	725.00	\$	1,272.40	\$	10,000.00
Airport Improvements	\$	-			\$	150,000.00		
Downtown Redevelopment					\$	43,820.63		
Yardwaste Site					\$	69,378.22	\$	10,000.00
Demolition due to Tornado			\$	41,500.00				
Riverfront Development					\$	150,000.00	\$	25,000.00
Cemetery Fencing	\$	21,395.84						
Roof at Armory Building							\$	40,000.00
Replace Phone System for City Hall							\$	35,000.00
TOTAL	<u>\$</u>	<u>142,469.56</u>	<u>\$</u>	<u>991,049.39</u>	<u>\$</u>	<u>1,365,530.15</u>	<u>\$</u>	<u>723,333.56</u>

SOURCE: City of Caruthersville

Donated Building Being Restored with Gaming Funds

Improvements Accomplished from Local Gaming Revenues

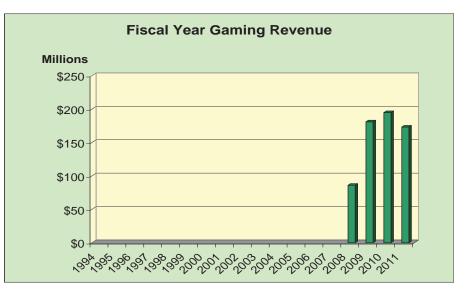


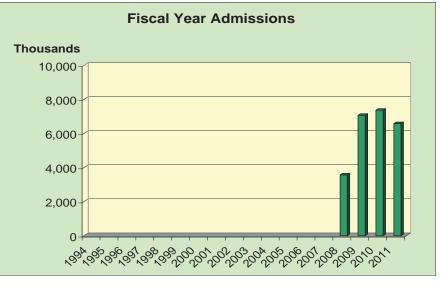
Lumière Place

General Manager: Jeff Babinski 999 N. Second Street St. Louis, MO 63102 (314) 881-7777 Date Licensed: December 19, 2007

Gaming Space: 75,000 Square Feet Electronic Gaming Devices: 2,011 Table Games: 67 Buffet, (4) Specialty Restaurants, Coffee House Meeting Space, Ballroom 294-Room Hotel Parking Garage

Total Capital Investment in Property since Company Purchase: \$569,082,558
Total Capital Investment in Property for Fiscal Year: \$7,750,869
Total Employee Compensation: \$40,547,280
Real Estate/Personal Property Tax: \$7,087,526
State Sales Tax: \$1,260,035
State Withholding Tax on Jackpots: \$1,029,361
Federal Withholding Tax on Jackpots: \$1,027,277
Charitable Donations: \$234,156
Total Employment: 1,346
Minority Employment: 723
Female Employment: 628









City of St. Louis

Sources of Gaming Revenue:

Local Portion of AGR Tax - 2.1%:	Allocated to support police patrols, fire marine unit supplies and conduct public safety related capital improvements on the riverfront.
Local Portion of Admission Fee - \$1.00:	Allocated primarily to the City's Capital Fund and Port Authority. These funds are budgeted each year for items such as arterial street paving, bridge repair, rolling stock replacement, public building improvements, development efforts, etc.
Port Authority Lease (2% of AGR):	With the closure of the President Casino on the Landing in July, 2010, the City's Port Authority is no longer receiving lease payments.

	FY08	FY09	FY10 ¹	FY11	FY12
Public Safety					
Payment to Port Authority	\$ 140,000	\$ 140,000	\$ 140,000	\$ -	\$ -
Police Patrols	\$ 1,350,000	\$ 2,350,000	\$ 5,782,653	\$ 4,500,000	\$ 4,350,000
Fire Department Marine Unit Supplies	\$ 21,184	\$ 22,653	\$ 16,017	\$ 25,000	\$ 25,000
Flood Wall Improvements	\$ -	\$ 1,000,000	\$ 170,000	\$ 1,000,000	\$ -
Subtotal	\$ 1,511,184	\$ 3,512,653	\$ 6,108,670	\$ 5,525,000	\$ 4,375,000
Capital Improvements					
Capital Fund Contribution	\$ 4,200,000	\$ 5,750,000	\$ 9,980,000	\$ 5,285,000	\$ 5,885,000
Subtotal	\$ 4,200,000	\$ 5,750,000	\$ 9,980,000	\$ 5,285,000	\$ 5,885,000
Economic Development					
Payment to Port Authority	\$ 460,000	\$ 760,000	\$ 760,000	\$ 705,000	\$ 805,000
SLDC Economic Development (lease revenue)	\$ 989,308	\$ 459,833	\$ 407,386	\$ -	\$ -
Subtotal	\$ 1,449,308	\$ 1,219,833	\$ 1,167,386	\$ 705,000	\$ 805,000
Total	\$ 7,160,492	\$ 10,482,486	\$ 17,256,056	\$ 11,515,000	\$ 11,065,000

Note:

¹ FY10 actual gaming and lease revenue totaled \$13.5M. FY10 expenditures include appropriations of prior year surpluses of \$3.8M.

SOURCE: City of St. Louis



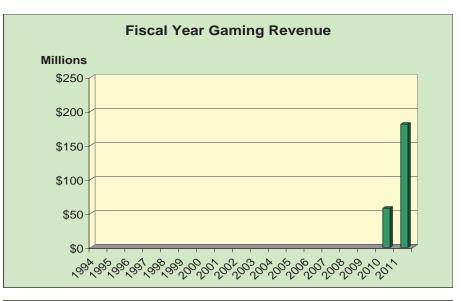
Improvements Accomplished from Local Gaming Revenues North Tucker Boulevard Projects

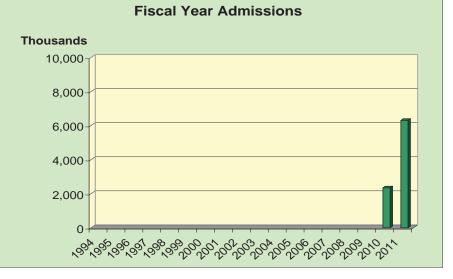


River City Casino

General Manager: Neil Walkoff 777 River City Casino Blvd. St. Louis, MO 63125 (314) 388-7502

Date Licensed: March 1, 2010 Gaming Space: 90,000 Square Feet Electronic Gaming Devices: 2,034 Table Games: 59 Buffet, (4) Specialty Restaurants, Coffee & Tea House Total Capital Investment in Property since Company Purchase: \$344,420,414 Total Capital Investment in Property for Fiscal Year: \$1,851,967 Total Employee Compensation: \$31,594,980 Real Estate/Personal Property Tax: \$8,544,107 State Sales Tax: \$645,253 State Withholding Tax on Jackpots: \$1,263,393 Federal Withholding Tax on Jackpots: \$1,417,733 City Lease Payments: \$4,538,548 Charitable Donations: \$90,568 Total Employment: 979 Minority Employment: 330 Female Employment: 382









St. Louis County

Revenues:		
Admissions Tax		\$ 6,301,772
Gaming Tax		\$ 3,734,921
	Total	\$ 10,036,693
Expenditures:		
Casino-Related Operations Costs		\$ 610,413
Police Crime Laboratory/911 Call Center		\$ 208,052
Business Incubator Center		\$ 250,211
General Public Safety Costs		\$ 3,189,896
General Government Costs		\$ 5,778,121
	Total	\$ 10,036,693

SOURCE: St. Louis County



Improvements Accomplished from Local Gaming Revenues

St. Louis Enterprise Center

Wellston Graduation

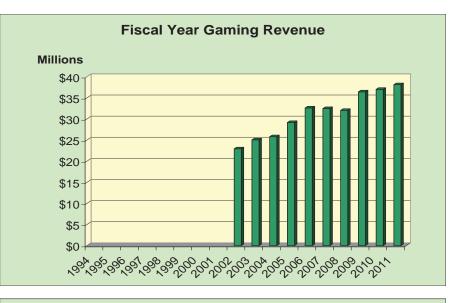


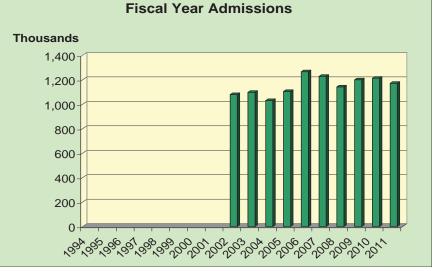
Terrible's Mark Twain Casino

General Manager: Gerry Smriga 104 Pierce Street LaGrange, Missouri 63448 (573) 655-4770

Date Licensed: February 1, 2005 Gaming Space: 18,000 Square Feet Electronic Gaming Devices: 656 Table Games: 13 (1) Specialty Restaurant Meeting Space

Total Capital Investment in Property since Company Purchase: \$21,561,070
Total Capital Investment in Property for Fiscal Year: \$1,652,713
Total Employee Compensation: \$5,529,278
Real Estate/Personal Property Tax: \$276,178
State Sales Tax: \$101,908
State Withholding Tax on Jackpots: \$213,721
Federal Withholding Tax on Jackpots: \$386,310
Charitable Donations: \$14,033
Total Employment: 311
Minority Employment: 35
Female Employment: 182









City of LaGrange

Department	2011/2012 Adopted Budget
Parks/ Recreation New Shelter House for Fishing Park Various Park Upgrades	\$15,000.00 \$129,000.00
Economic Development Preparing Infrastructure for Industrial Park	\$250,000.00
Streets Sidewalk Improvements Road Maintenance	\$65,000.00 \$60,000.00
Water Water Well Rehabilitation New Water Lines	\$214,000.00 \$45,000.00
Wastewater Sewer Line Repairs	\$100,000.00
Public Safety Upgrade of Police Equipment Vehicle New Computers and Training Manuals Upgrade of Fire Equipment Replace Ambulance Vehicle Body	\$10,000.00 \$26,000.00 \$22,000.00 \$37,250.00 \$30,000.00

Total

SOURCE: City of LaGrange



Ballpark Repairs including New Lighting, Fencing, Bathrooms & Concession Stand

Improvements Accomplished from Local Gaming Revenues Work on Water Wells

New Animal Shelter



\$1,003,250.00

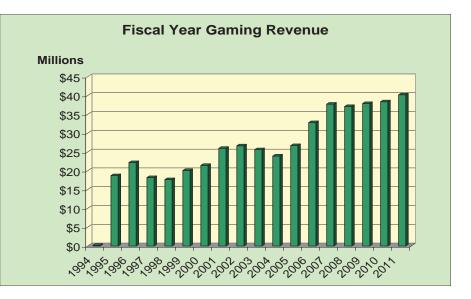


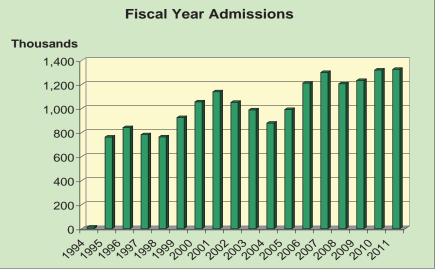
Terrible's St. Jo Frontier Casino

General Manager: Craig Travers 777 Winners Circle St. Joseph, Missouri 64505 (816) 279-5514

Date Licensed: February 1, 2005 Gaming Space: 18,000 Square Feet Electronic Gaming Devices: 550 Table Games: 11 Buffet & (1) Specialty Restaurant Meeting Space

Total Capital Investment in Property since Company Purchase: \$34,871,398
Total Capital Investment in Property for Fiscal Year: \$1,248,948
Total Employee Compensation: \$8,333,308
Real Estate/Personal Property Tax: \$269,106
State Sales Tax: \$230,924
State Withholding Tax on Jackpots: \$193,242
Federal Withholding Tax on Jackpots: \$362,742
Charitable Donations: \$132,289
Total Employment: 271
Minority Employment: 14
Female Employment: 144







City of St. Joseph

CATEGORY	FY2009/10	FY2010/11
City Sponsored Festivals / Celebrations	62,000	60,000
Tour of Missouri	10,000	0
ANG "Sound of Speed" Air Show	15,000	0
Downtown Development & Revitalization		
Downtown Clean-up Program	9,700	9,700
Downtown Revitalization DREAM Initiative	15,000	5,000
Downtown Partnership Contract	24,500	24,500
Allied Arts Contribution	10,000	25,000
Infrastructure		
Renovations at Heritage Softball Park	0	13,000
Living History Preserve Project	46,330	880
Civic Facilities Repairs	0	78,540
Phil Welsh Stadium Renovations	0	65,000
Projects for Better Historic Preservation/		
Property Maintenance Activity	126,480	64,950
Economic Development		
Professional Services - Outside Legal Issues	150,000	144,300
Chamber of Commerce - Marketing Campaign	25,000	0
C of C - Economic Development Contract	165,000	165,000
Community Alliance Partnership	12,000	12,000
Industrial Life Science Institute	0	20,000
Ferguson Group	13,870	13,870
MO-KAN	25,000	25,000
Prof Services-City initiated Downtown TIF proj.	8,400	0
Shop St. Joe Campaign	2,000	0
Equipment	610	0
Outdoor Warning Siren Replacements	0	26,530
Other		
Public Awareness/Education	48,650	46,760
City's Rosecrans Airport-Operations Support	60,000	60,000
City's Parking Maintenance-Operations Support	12,950	6,500
City's Nature Center-Operations Support	50,000	50,000
Military Museum - Donation for Roof Repair	0	10,000
Social Welfare Board - Supplemental Contribution	15,000	0
Boy Scouts of America	0	2,500
State Legislative Lobbyist	9,900	9,900
Total Expenditures	917,390	938,930

SOURCE: City of St. Joseph

Phil Welsh Stadium Renovations

Improvements Accomplished from Local Gaming Revenues



Buchanan County

	2009	2010	
	ACTUAL	ACTUAL	2011
	EXPENDITURES	EXPENDITURES	BUDGET
APPROPRIATIONS:			
Health and Welfare			
Social Welfare Board	183,750.00	306,250.01	245,000.00
Health Department	79,209.27	95,007.24	63,338.00
Public Services			
Extension Council	92,900.04	92,900.04	92,900.04
Soil & Water Conserv.	10,000.00	5,000.00	5,000.00
General Accounts			
Community Support	34,152.75	51,200.00	0.00
Public Defender Lease	44,184.13	43,928.47	46,500.00
General Expenses	31,123.00	0.00	4,857.42
Tower Expenses	275,836.71	307,849.23	310,000.00
Professional Services	114,585.55	72,224.92	59,099.96
General Fund Admin Fee	460,000.00	270,000.00	362,000.00
TOTAL	1,325,741.45	1,244,359.91	1,188,695.42

SOURCE: Buchanan County



Fiscal Year 2011 Project Summary

	LOCATION					ESTIMATED			-		ADMISSION FEES	GAMING TAX	Total						Minority		Female
CASINO / LUCATION	OPENING DATE	ADMISSIONS	ADMISSION FEES (a) G	ADJUS IED GROSS RECEIPTS	GAMING TAX (b)	CAPILAL INVESTMENT * EN	APLOYEES	I ABLE CAMES	SLOI MACHINES (SPACE (SQ FT)	PERCENIAGE OF PERCENIAGE OF STATE TOTAL STATE TOTAL		Employee Compensation	Real Estate Property Tax	State Sales Tax	Charitable Donations	City Lease Payments	Minority Employees	Salaried Positions	Female Employment	Salar led Employees
Ameristar Casino St. Charles	27-May-94	7,783,518 \$	\$ 15,567,036 \$	278,308,358	\$ 58,444,755	58,444,755 \$ 764,508,766	1,564	72	2,738	130,000	14.34%	15.41%	\$ 51,024,017	\$ 6,632,352	2 \$ 2,128,334	\$ 220,098	۰ ۶۶ 80	- 596	33	730	22
Argosy Riverside Casino	22-Jun-94	5,290,436	\$ 10,580,872 \$	\$ 193,135,525 \$		40,558,460 \$ 235,864,076	946	39	1,894	62,000	9.75%	10.69%	\$ 36,583,454	s	2,898,860 \$ 1,047,708	\$ 170,236 \$	6 \$ 4,936,445	382	20	492	46
Terrible's St. Jo Frontier Casino	24-Jun-94	1,326,110	<mark>\$ 2,652,220</mark> \$	\$ 40,204,232	<mark>\$</mark> 8,442,889	\$ 34,871,398	271	£	550	18,000	2.44%	2.23%	\$ 8,333,308	\$ 269,106	\$ 230,924	\$ 132,289	ج	-	2	144	17
Harrah's North Kansas City	22-Sep-94	5,056,697	\$ 10,113,394 \$	193,299,891	\$ 40,592,977	40,592,977 \$ 335,246,533	1,061	62	1,585	63,300	9.32%	10.70%	\$ 38,399,443	\$ 3,646,022	2 \$ 989,629	1 \$ 475,442 \$	2 \$ 3,846,296	360	29	503	83
Lady Luck of Caruthersville	27-Apr-95	926,284 \$	\$ 1,852,568 \$	\$ 33,256,646 \$	<mark>\$ 6,983,896</mark> \$	\$ 55,852,744	312	14	595	21,400	1.71%	1.84%	\$ 8,845,538	\$ 299,596	3 \$ 156,659	\$ 126,518	۰ ۶۶ 8	- 107	10	178	26
Isle of Capri – Kansas City	18-Oct-96	3,038,857 \$	6,077,714 \$	\$ 83,639,611 \$	<mark>\$ 17,564,318</mark> \$	\$ 98,177,114	485	23	1,163	45,300	5.60%	4.63%	\$ 18,900,784	\$ 516,026	5 \$ 265,260	\$ 56,043	3 \$ 2,759,269	9 237	21	217	34
Ameristar Casino Kansas City	16-Jan-97	7,562,887	\$ 15,125,774 \$	241,101,530	\$ 50,631,321	\$ 413,551,300	1,318	74	2,840	140,000	13.93%	13.35%	\$ 42,219,108	\$ 4,370,699	9 \$ 1,608,797	. \$ 415,770	0 \$ 215,000	497	40	603	86
Harrah's Maryland Heights	11-Mar-97	6,997,969	\$ 13,995,938 \$	\$ 269,288,178 \$		56,550,517 \$ 541,516,214	1,349	86	2,503	120,000	12.89%	14.91%	\$ 47,546,621	ŝ	6,622,503 \$ 1,130,209	\$ 40,734	4 \$	- 583	40	652	11
Isle of Capri Boonville	06-Dec-01	2,226,221 \$	\$ 4,452,442 \$	\$ 81,951,692 \$	<mark>\$ 17,209,855</mark> \$	\$ 99,456,000	493	19	991	28,000	4.10%	4.54%	\$ 13,944,000	\$ 600,000	323,000	\$ 69,000	° \$	38	5	269	45
Terrible's Mark Twain Casino	25-Jul-01	1,171,296 \$	\$ 2,342,592 \$	38,116,157	\$ 8,004,393	\$ 21,561,070	311	13	656	18,000	2.16%	2.11%	\$ 5,529,278	\$ 276,178	8 \$ 101,908	\$ 14,033	بې ع	35	-	182	18
Lumiere Place	19-Dec-07	6,584,425	<mark>\$ 13,168,850</mark> \$	\$ 173,224,539 \$		36,377,153 \$ 569,082,558	1,346	67	2,011	75,000	12.13%	9.59%	\$ 40,547,280	ŝ	7,087,526 \$ 1,260,035	\$ 234,156	° \$ 9	- 723	50	628	92
River City Casino	01-Mar-10	6,314,349 \$	\$ 12,628,698 \$	\$ 180,908,173 \$		37,990,716 \$ 344,420,414	679	59	2,034	90'000	11.63%	10.01%	\$ 31,594,980	\$ 8,544,107	7 \$ 645,253	\$ 90,568	8 \$ 4,538,548	330	31	382	54
GRAND TOTALS		54,279,049 \$		108,558,098 \$ 1,806,434,534 \$ 379,351,252 \$ 3,514,108,187	\$ 379,351,252	\$ 3,514,108,187	10,435	538	19,560	811,000	100%	100%	\$ 343,467,811	\$ 41,762,97	\$ 41,762,975 \$ 9,887,716	\$ 2,044,88	\$ 2,044,887 \$ 16,295,558	3,902	282	4,980	662

Figures reflect the current property investments since company purchase as reported to MGC.
 (a) 50% of Admission Feess go to the State, with the remaining 50% to the Local Home Dock.
 (b) 90% of Garning Taxes go to the State, with the remaining 10% to the Local Home Dock. The figures published in this report are subject to adjustment.

